

# Does tree species richness attenuate the effect of experimental irrigation and drought on decomposition rate in young plantation forests?



### Md Masudur Rahman<sup>1</sup>, Kris Verheyen<sup>2</sup>, Bastien Castagneyrol<sup>4</sup>, Hervé Jactel<sup>4</sup> and Monique Carnol<sup>1</sup>

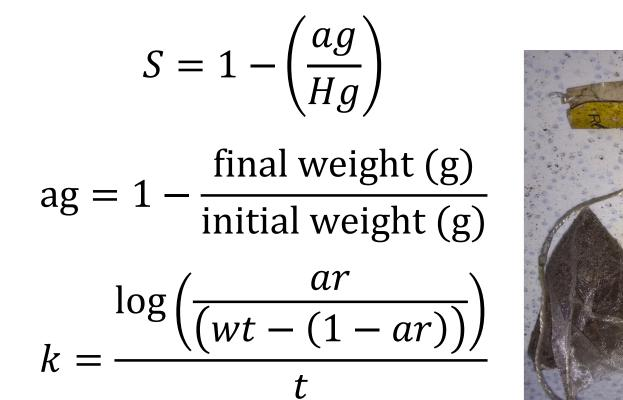
<sup>1</sup> Laboratory of Plant and Microbial Ecology, InBios, University of Liège, Botany Bât. 22, Quartier Vallée 1, Chemin de la Vallée 4, 4000 Liège, Belgium. <sup>2</sup> Forest & Nature Lab, Department Forest and Water Management, Ghent University, Geraardsbergsesteenweg 267, B-9090 Gontrode, Belgium.<sup>4</sup> BIOGECO, INRA, Univ. Bordeaux, 33610 Cestas, France

# **Background & objectives**

Soil organic matter (OM) transformations (decomposition and stabilization) is an important ecological process that regulates nutrient cycling and ecosystem C balance. Expected changes in precipitation in Europe due to climate change are likely to affect soil OM transformations. In forests, higher tree species richness might modulate the effects of changed precipitation. We evaluated the effects of tree species richness on OM decomposition and stabilization in combination with reduced precipitation (FORBIO, Belgium) and irrigation treatments (ORPHEE, southern France) in young (6-8 yr.) experimental plantations. The objectives were,

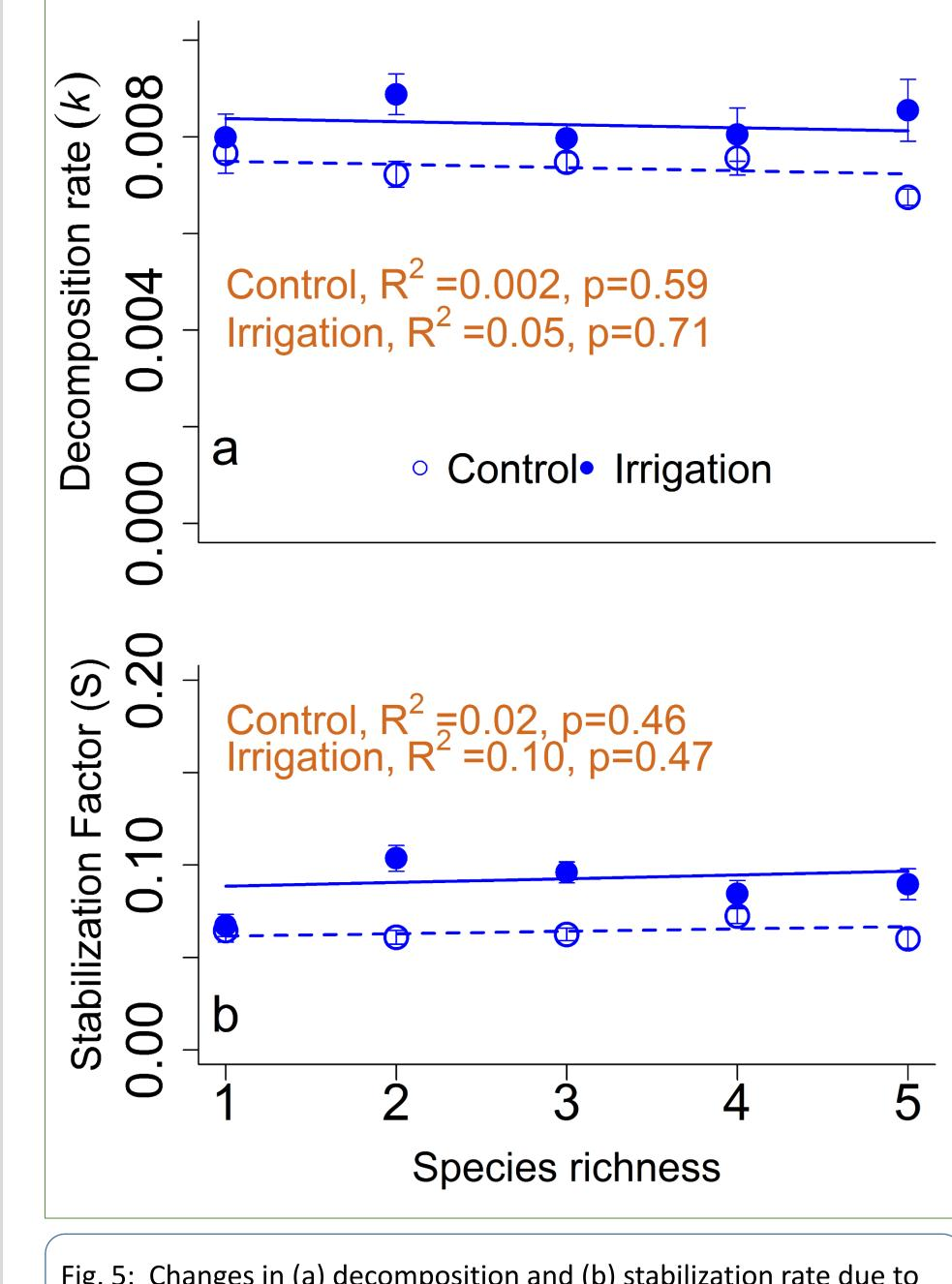
#### **Tea bags used to measure OM transformation**

Lipton rooibos and green tea bags were buried (5-7 cm) in soil for about three months. Decomposition rate (*k*) and stabilization factor (S) rates were calculated from mass loss data (Keuskamp et al. 2013). Data were analysed using linear regression and mixed effect modelling. S and *k* were calculated using the following formula-





#### Irrigation increased both decomposition and stabilization



- 1. to measure OM transformation under drought and irrigation.
- to assess the effect of tree species richness on OM transformations under drought and irrigated conditions.

## Methods

#### **FORBIO(B): Drought Experiment**

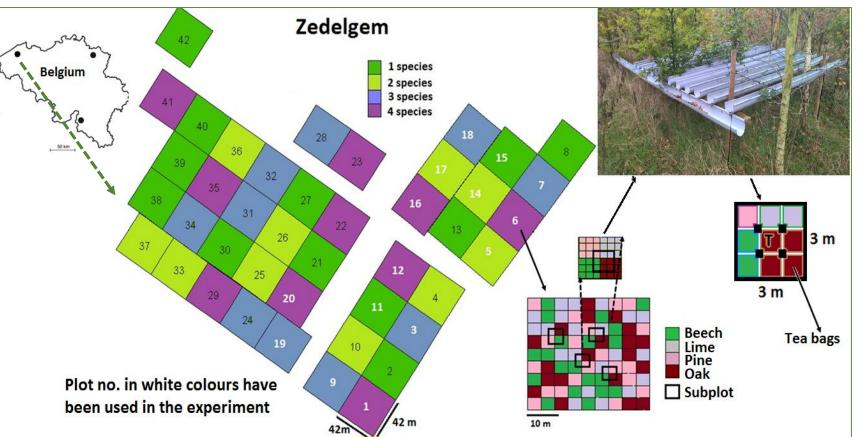


Fig. 1: Layout of the Zedelgem site of FORBIO plantations with detailed plantation design of a 4 species mixed plot. A 3 m × 3 m rainout shelter has been built around beech and oak trees to impose drought. Details about FORBIO see Verheyen et al. (2013).

Fig. 3: Tea bags after 3 months of burial

 $wt = 1 - \frac{final weight (g)}{initial weight (g)}$ 

 $ar = Hr \times (1 - S)$ 

#### where,

ag= decomposed fraction of green tea, ar = predicted labile fraction of rooibos tea, t = incubation time of tea bags (days), wt= fraction remaining of rooibos tea. Hg= 0.842 g g <sup>-1</sup> for green tea; Hr=0.552 g g<sup>-1</sup> for rooibos tea (Keuskamp et al., 2013)

# Results

#### Soil moisture differences in top soil layer

~4% less soil moisture in drought plots than in control plots
~7% more soil moisture in irrigated plots than in control plots

Fig. 5: Changes in (a) decomposition and (b) stabilization rate due to irrigation at ORPHEE.

#### > No species richness effect on k and S.

Irrigation significantly (p<0.01) increased both k and S.

#### **Higher OM transformations in FORBIO**

#### **Overview: FORBIO (Zedelgem)**

Target species: Beech and Oak

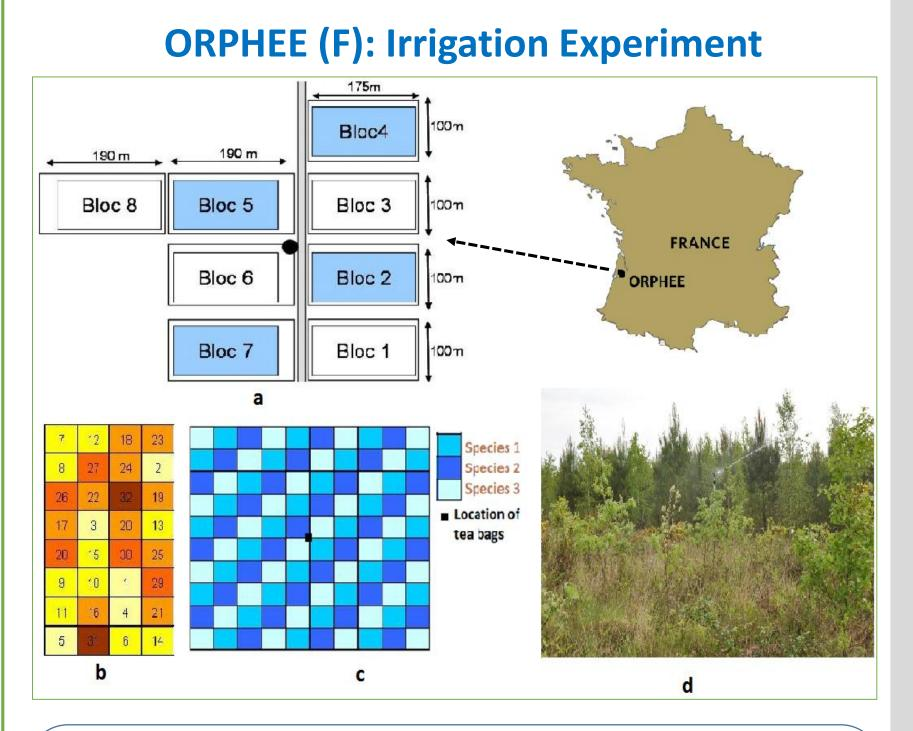
Species richness: 1 to 4

Species composition: *Betula pendula, Q. robur, Fagus sylvatica, Tilia cordata & Pinus sylvestris* 

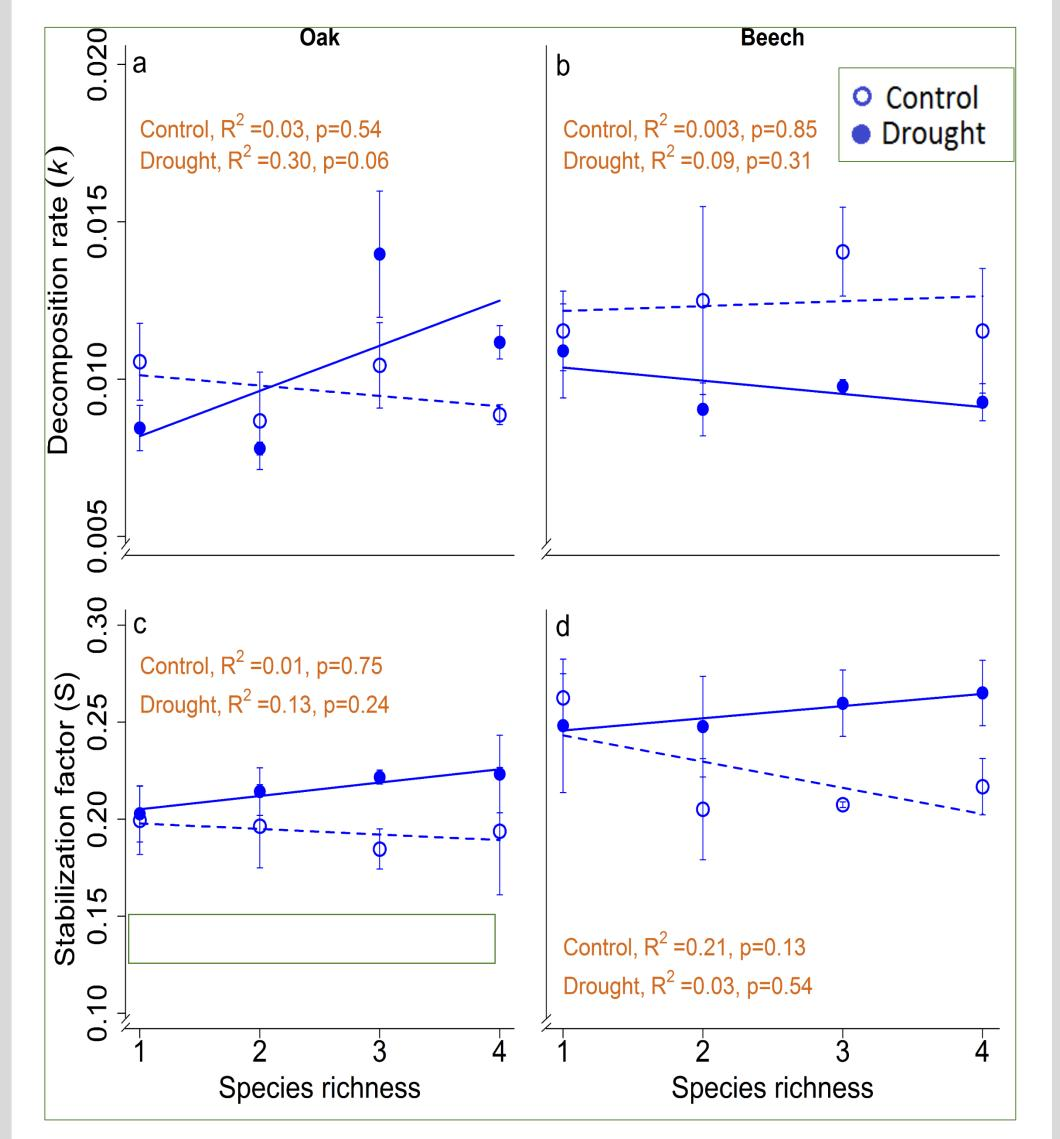
Subplots size: 3 m × 3 m

Replication: 3

Soil type: dry sandy to wet loamy



#### **Drought affected OM transformations**



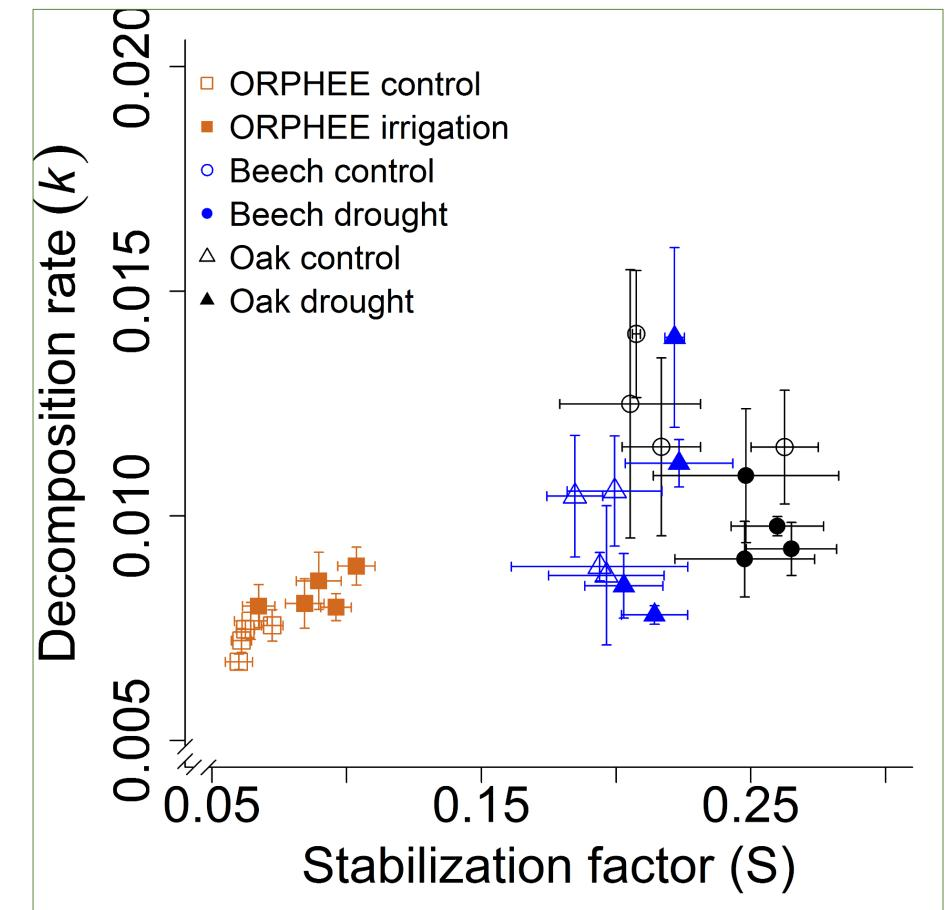


Fig. 6: Changes in decomposition and stabilization rate due to drought and irrigation at both sites.

Variation in both k and S were higher at FORBIO

Fig. 2: Layout of the OPRHEE plantations a) out of eight block, 4 has been irrigated (blue), b) plots within a block :1 (light) to 5 (dark) species per plot, c) planting design of a 3 species plot with the location of tea bag, and d) sprinkler irrigation has used to add about 3 mm water in every night during summer. For details about ORPHEE see Castagneyrol et. al. (2013).

#### **Overview: ORPHEE**

Target species: none Species richness: 1 to 5 Species composition: *B. pendula, Q. robur, Q. pyrenaica, Q. ilex & P. pinaster* Plot size: 10 m × 10 m Replication: 4

Soil type: sandy podzol

Fig. 4: Changes in decomposition rate (*k*) and stabilization factor (S) due to drought under oak (a & c) and beech (b & d) trees at Zedelgem. n=3, error bars= SEM

> No species richness effect on both k and S.

Drought significantly (p<0.05) decreased k and increased S under the beech trees only.</p>

# Conclusions

Tree species richness did not attenuate the effects of drought and irrigation on OM transformation.

Soil moisture had more influence on OM transformations than tree species richness in young plantations.

#### References

Castagneyrol et. al., 2013. J. Ecol. 101:418–429. doi: 10.1111/1365-2745.12055 Keuskamp et al. 2013. Methods Ecol. & Evo. 4(11):1070-1075. doi: 10.1111/2041-210X.12097

Verheyen et al. 2013. Plant Eco. & Evo. 146(1): 26-35.

http://dx.doi.org/10.5091/plecevo.2013.803

#### Acknowledegments

This research was funded by BRAIN.be, Belgian Research Action through Interdisciplinary Networks, in the framework of the FORBIO Climate project

Contact: Md Masudur Rahman, Phd student, ULg, Belgium. mmrahman@ulg.ac.be