# Evidence of a fine-scale genetic structure for the endangered Pyrenean desman (*Galemys pyrenaicus*) in the French Pyrenees

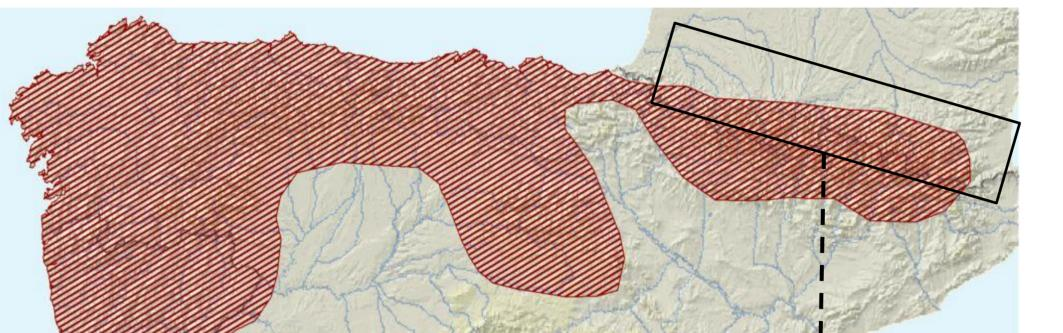
François Gillet<sup>1,2,3</sup>, Maria Teresa Cabria<sup>1</sup>, Frédéric Blanc<sup>2</sup>, Mélanie Némoz<sup>2</sup>, Christine Fournier-Chambrillon<sup>4</sup>, Eric Sourp<sup>5</sup>, Corinne Vial-Novella<sup>6</sup>, Rafael Zardoya<sup>7</sup>, Stéphane Aulagnier<sup>3</sup> & Johan R. Michaux<sup>1</sup>

<sup>1</sup> Laboratoire de biologie évolutive, Institut de Botanique, bât b22, Université de Liège (Sart Tilman), 4000, Liège, Belgium ; (<u>f.gillet@doct.ulg.ac.be</u>)
 <sup>2</sup> Conservatoire des Espaces Naturels de Midi-Pyrénées (CEN-MP), 75, voie du TOEC, 31076 Toulouse Cedex 03, France
 <sup>3</sup> I.N.R.A. - C.E.F.S. Chemin de Borde Rouge, Auzeville, BP 52627, 31326 Castanet-Tolosan Cedex, France
 <sup>4</sup> Groupe de Recherche et d'Etudes pour la Gestion de l'Environnement (GREGE), Route de Préchac, 33730 Villandraut, France
 <sup>5</sup> Parc national des Pyrénées, 2 rue du IV Septembre, 65 007 Tarbes, France
 <sup>6</sup> Département Biologie Vétérinaire, Laboratoires des Pyrénées et des Landes, rue des Ecoles - 64150 Lagor, France

### <sup>7</sup> Departamento de Biodiversidad y Biología Evolutiva, Museo Nacional de Ciencias Naturales, CSIC; José Gutiérrez Abascal, 2, 28006 Madrid, Spain

# Introduction

The **Pyrenean desman** (*Galemys pyrenaicus*) is probably one of the most threatened European mammal species. This small insectivorous and semiaquatic species is endemic to the Pyrenean Mountains and of the north of the Iberic Peninsula. It is currently considered as vulnerable in the IUCN Red List and has been suffering from habitat loss and fragmentation for decades, inevitably impacting its distribution.



## Material and methods Samples collection

355 feces and 38 tissue samples coming from the six French departments encompassed in the geographical range of this species, were used in this study.

A recent study, based on mitochondrial and intronic sequences, revealed that this species was characterized by very low levels of genetic diversity, especially in the Pyrenean Mountains where its populations seemed highly homogeneous genetically.

In the present study we focused on the French Pyrenean populations of *G.pyrenaicus* and conducted a thorough genetic study, based on microsatellites markers and an exhaustive sampling of faeces samples. Our aim was to obtain new information on the genetic structure of this species at a finer scale.





Galemys pyrenaicus

# Portugal

**Figure 1.** Theoretical distribution area of the Pyrenean Desman (IUCN, 2008).

#### DNA amplification and sequencing

All samples were genotyped at 24 variable microsatellite loci, specifically designed for this species.

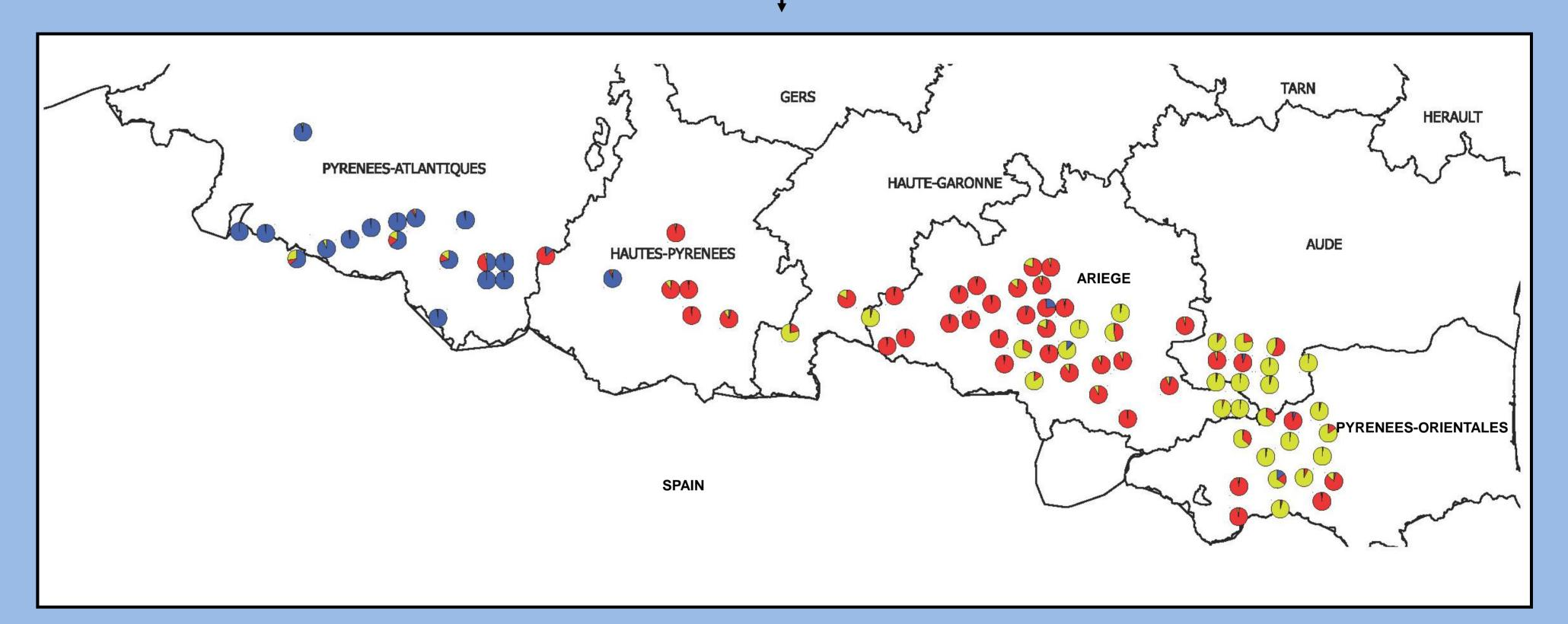
#### Statistical analyses

In addition to summary statistics, we used several population genetics softwares, notably to:

Investigate the existence of a potential genetic structure among our data (STRUCTURE 2.3.1.)
Infer the evolutionary history of *G.pyrenaicus* using approximate Bayesian computations (DYABC1.0.4.45 beta software)

# **Main Results**

**Table 1.** Overview of the genetic parameters at each cluster. N :Number of samples, AR: Allelic richness, Ho: Observedheterozygosity, He: Expected heterozygosity, Fis: Inbreeding

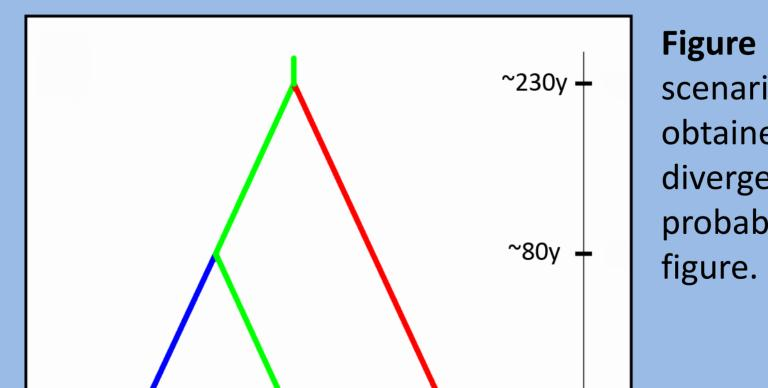


| coefficient. |    |       |       |       |       |  |
|--------------|----|-------|-------|-------|-------|--|
| Clusters     | Ν  | Но    | He    | AR    | Fis   |  |
| Central      | 42 | 0.226 | 0.274 | 1.405 | 0.179 |  |
| Eastern      | 34 | 0.189 | 0.258 | 1.803 | 0.271 |  |
| Western      | 25 | 0.216 | 0.368 | 1.703 | 0.434 |  |

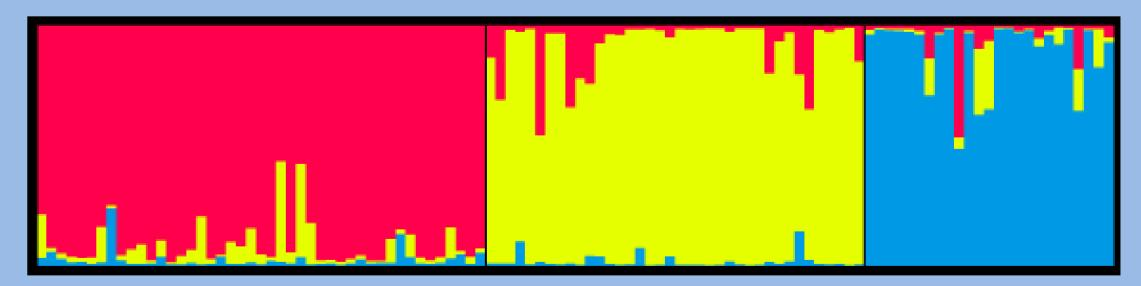
#### Table 2. Pairwise Fst values between clusters.

| Clusters | Central | Eastern | Western |
|----------|---------|---------|---------|
| Central  | -       | 0.288   | 0.203   |
| Eastern  | -       | -       | 0.345   |
| Western  | -       | -       | -       |

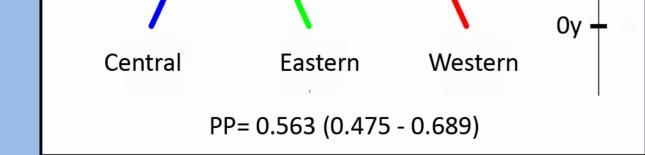
**Figure 2.** Geographic distribution of the three genetic clusters that were discovered among our data. We can easily distinct an eastern, a central and a western cluster. Each diagram represents one individual with its respective clusters assignations.



**Figure 4.** Most likely evolutive scenario fitting to our data matrix, obtained with DIYABC. The estimated divergence times and posterior probabilities (PP) are displayed in the figure.



**Figure 3.** Clusters inferred with STRUCTURE, with Evanno correction (k=3). Cluster membership of each sample is shown by the colour



#### composition of vertical lines. Spatial distribution is shown in Figure 2.

# Conclusion

The present study allowed to highlight a deep and fine scale genetic structure for the Pyrenean desman in the French Pyrenees. We evidenced three distinct clusters geographically spread across the French range of the species. This structure seems to have appeared more than 200 years ago, probably under the effect of concomitant human and environmental factors. Low levels of genetic diversity were found for all three clusters as well as a high inbreeding coefficient (**Table 1**) and high Fst values between clusters (**Table 2**). This is probably be the result of recent bottleneck events which could increase the risk of inbreeding depression for these populations, especially in the western one (Fis= 0.4). However, clusters are overlapping at some points and seem to have been exchanging alleles recently (Fig.2). This could lead to an improvement of the genetic diversity of the species in the future and would be an indication of a greater dispersal potential than previously accepted. Therefore connectivity between watersheds should not be discarded in order to ensure a certain level of genetic diversity and to improve the conservation of the Pyrenean desman in France.

#### Acknowledgments

We thank the following people who collected tissue samples: EDF agents, Pyrenees National Park agents, M. Bayon, A. Bertrand, J-P. Besson, A. Charbonnel, F Elzear, L. Fabre, P. Fantin, B. Le Roux, V. Lacaze, M. Lagardère, F. Lass èrre, B. LeCorre, M. Mas, P. Maunas, G. Nogué, F. Prud'Homme, T. Quintilla, B. Salmeron, T. Tico, S. Torreilles and S. Vernet. We also thank the following organisations who collected faecal samples: Association des Naturalistes de l'Ariège, Conservatoire d' Espaces Naturels d'Aquitaine, Conservatoire d'Espaces Naturels de Midi-Pyr énées, Fédération Audeclaire, Fédération des Ré serves Naturelles Catalanes, Groupe de Recherche et d'Etude pour la Gestion de l'Environnement, Office National de la Chasse et de la Faune Sauvage, Office National des Forêts, Parc National des Pyrénées.

