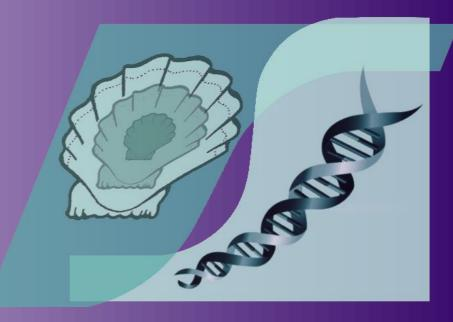


The influence of bioavailable copper and zinc concentrations on metallothionein levels and DNA damage in the polychaete Nereis (Alitta) virens



European Regional Development Fund

The European Union, investing in your future



Pini, J. M., Richir, J. and Watson, G. J.

Institute of Marine Sciences, School of Biological Sciences, University of Portsmouth, UK Contact: Jennifer.pini@port.ac.uk

Introduction

- The King ragworm, Nereis (Alitta) virens (Fig. 1), is an ecologically and commercially important polychaete species of soft sediment inter-tidal communities throughout the northern hemisphere and is known to be impacted by various anthropogenic activities.
- Metals such as copper (Cu) and zinc (Zn) are naturally present in the ecosystem but can accumulate in the sediment at high levels due to industrial activities and therefore have an impact on polychaete species.


Aim : To establish (1) the resistance capacities by the induction of detoxification processes and (2) the level of DNA damage in a population of N. virens Exposed to environmentally relevant metal concentrations based on an integrated multi-biomarker approach.



Fig. 1 - N. virens.

Experimental design

Duration : **9 months** with sampling every 3 months



Metal sediment **spiking approach** using target concentrations based on environmentally relevant metal concentrations from low (Poole Harbour), medium (Tamar Estuary) and high (Fal Estuary) contaminated UK sites. Experimental concentrations are shown for month 3 (± SEM).

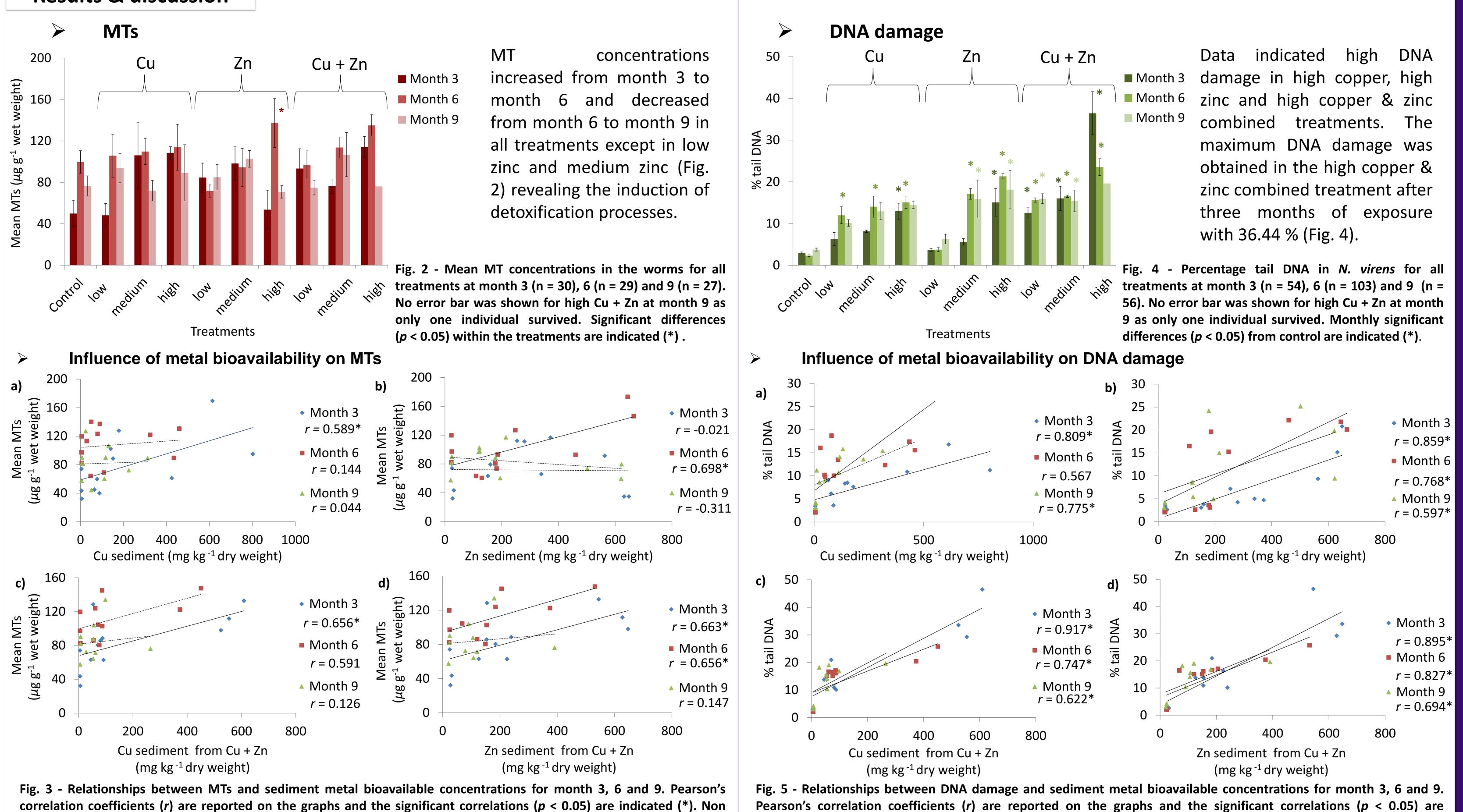
		Low	ſ	Medium		High	8 worms (1-3g)
(mg kg ⁻¹)	Target	Experimental	Target	Experimental	Target	Experimental	44
Cu	70	77 (± 7)	120	157 (± 11)	575	614 (± 109)	
Zn	206	197 (± 42)	267	322 (± 35)	1160	615 (± 26)	 Continuous seav flow
Cu + Zn	70 + 206	62 (± 13) + 173 (± 34)	120 + 267	81 (± 6) + 188 (± 21)	575 + 1160	563 (± 25) + 607 (± 31)	 Temperature, pl dissolved oxyget monitored week

10 treatments including	Month 3 - 6 - 9		
control	Sampling	Analysis	
 9 replicas of each treatment 8 worms (1-3g) per box 	Sediment (< 63µm)	Cu and Zn (BCR sequential extraction)	
5	Pore water	Cu and Zn (Acid extraction)	
	Worms	Cu and Zn (Acid digestion)	
 Continuous seawater flow Temperature, pH, salinity, 	Tissues	Metallothioneins (MTs) (Spectrophotometric method)	
dissolved oxygen monitored weekly	Coelomic fluid	DNA damage (Comet assay)	

indicated (*). Non significant correlations are indicated by a dash line.

ance (manche) englan

Results & discussion



Conclusion

significant correlations are indicated by a dash line.

- MTs analysis revealed that *N. virens* were capable to induce metal defence mechanisms through the activation of detoxification processes.
- High copper & zinc combined treatments showed the greatest impact revealed by high DNA damage. Similar levels of DNA damage were found in *N. virens* inhabiting the Tamar Estuary¹.
- => Environmentally relevant concentrations of Cu and Zn can lead to high levels of DNA damage while inducing metal resistance capacities.
- Relationships between MTs or DNA damage with metal bioavailability varied over time.
- MTs and especially DNA damage prove to be sensitive endpoints when evaluating the impacts of metal contamination on marine invertebrates.

¹ Lewis, C. & Galloway, T. (2008), 'Genotoxic damage in polychaetes: A study of species and cell-type sensitivities', Mutation Research/Genetic Toxicology and Environmental Mutagenesis 654(1), 69–75.