

http://informahealthcare.com/bij ISSN: 0269-9052 (print), 1362-301X (electronic)

Brain Inj, 2014; 28(9): 1209-1215 © 2014 Informa UK Ltd. DOI: 10.3109/02699052.2014.920526



ORIGINAL ARTICLE

A European survey on attitudes towards pain and end-of-life issues in locked-in syndrome

Athena Demertzi¹, Ralf J. Jox², Eric Racine³, & Steven Laureys¹

¹Coma Science Group, Cyclotron Research Centre & Neurology Department, University and University Hospital of Liège, Liège, Belgium, ²Institute of Ethics, History and Theory of Medicine, University of Munich, Munich, Germany, and ³Neuroethics Research Unit, Institut de recherches cliniques de Montréal, Montréal, Quebec, Canada

Abstract

Objectives: Patients with locked-in syndrome often self-report a higher quality of life than generally expected. This study reports third-person attitudes towards several salient issues on locked-in syndrome.

Methods: Close-ended survey among conference attendees from 33 European countries. Analysis included chi-square tests and logistic regressions.

Results: From the 3332 respondents (33% physicians, 18% other clinicians, 49% other professions; 47% religious), 90% agreed that patients with locked-in syndrome can feel pain. The majority (75%) disagreed with treatment withdrawal, but 56% did not wish to be kept alive if they imagined themselves in this condition (p < 0.001). Religious and southern Europeans opposed to treatment withdrawal more often than non-religious (p < 0.001) and participants from the North (p = 0.001). When the locked-in syndrome was compared to disorders of consciousness, more respondents endorsed that being in a chronic locked-in syndrome was worse than being in a vegetative state or minimally conscious state for patients (59%) than they thought for families (40%, p < 0.001).

Conclusions: Personal characteristics mediate opinions about locked-in syndrome. The dissociation between personal preferences and general opinions underlie the difference in perspective in disability. Ethical responses to dilemmas involving patients with locked-in syndrome should consider the diverging ethical attitudes of stakeholders.

Keywords

Attitudes, family, locked-in syndrome, minimally conscious state, pain perception, survey, vegetative state/unresponsive wakefulness syndrome

History

Received 28 August 2013 Revised 8 January 2014 Accepted 25 January 2014 Published online 6 June 2014

Introduction

Locked-in syndrome (LIS) is a medically rare acquired state characterized by severe motor disability usually with preserved non-verbal capacity to communicate [1]. Based on patients' motor abilities, LIS can be sub-divided into classic, which describes tetraplegic and aphonic patients using coded communication by vertical eye movement or blinking; incomplete, wherein patients have remnants of more voluntary movements other than oculomotor ones; and total LIS, which refers to patients with complete motor immobility, including eye movements [2]. Especially for total LIS, the clinical identification of signs of awareness is not always easy and in many cases it requires the aid of para-clinical tools, such as event-related potentials [3]. This implies a marked risk of misdiagnosing these patients as unconscious [4]. For example, LIS can be misdiagnosed as a vegetative state (VS)

Correspondence: Athena Demertzi, PhD, Coma Science Group, Cyclotron Research Center & Neurology Department, Allée du 6 août n° 8, Sart Tilman B30, University of Liège, 4000 Liège, Belgium. Tel: +32 4 366 23 03. Fax: +32 4 366 29 46. Email: a.demertzi@ ulg.ac.be

[5] or as recently coined 'unresponsive wakefulness syndrome' (UWS) [6] wherein patients are awake but show only reflexive movements. Another clinical entity of consciousness is the minimally conscious state (MCS). MCS refers to patients showing non-reflexive movements (e.g. visual pursuit of a mirror for 45° without loss of fixation on two occasions in any direction while the mirror moves slowly to the right and left of the vertical midline above and below the horizontal midline) [7] and/or the ability to reproducibly follow simple commands but remain incapable of functional communication [8].

As it is immediately evident, independent and physical function in LIS are severely constrained. For healthy individuals, such limitations in daily living may appear as a frightening scenario which leads to questions of whether a 'life is worth living' after severe brain injury [9]. This is mainly due to an estimated lower quality of life which is tightly linked to severe disability. Broadly speaking, qualityof-life estimations are made by comparing the patient's expectations of health with his or her experience of it [10]. When quality-of-life instruments are used to assess health and wellbeing of people with disabilities, they relate primarily to physical functioning and capability, although many



A. Demertzi et al. Brain Inj, 2014; 28(9): 1209-1215

quality-of-life scales also consider mental or emotional dimensions of experience [11]. Therefore, if quality of life is based on the perceived value of physical and mental functioning, it is possible that healthy subjects under-estimate patients with chronic disability. Indeed, studies show that, when partners or caregivers rate patients' quality of life, the scores are significantly lower than when patients do it for themselves [12-17]. In light of their severe disability, patients' higher self-ratings on quality of life measures is mostly known as the 'disability paradox' [18]. Such 'paradoxical' reports are suggested to be the result of different perspectives of perceived quality-of-life which, for patients, often equates more with social interaction rather than physical independent function [19] or even occupation and financial status [15]. Taken together, this kind of evidence contradicts the widespread opinion that patients with severe physical impairment inevitably suffer from depression and hopelessness and express wishes to shorten their lives [20].

Provided that opinions about quality of life of patients in LIS differ between clinicians and patients themselves, this study aims to identify the attitudes of different stakeholders towards several issues in LIS, namely attitudes towards pain perception, limitation of life-sustaining treatment and comparison of severity of LIS with that of patients with disorders of consciousness.

Methods

collected via a questionnaire (Online Data were Supplementary Table I) which was designed following the rationale of previous surveys on attitudes as conducted by Jennett [21] and Zeman [22]. The questionnaire was distributed during presentations at medical and scientific conferences and meetings (n = 59) across Europe between September 2007 and October 2009, such as the congresses of the International Brain Injury Association (Lisbon 2008) and European Neurological Society (Nice 2008). Data were collected partly by participant's handwritten responses and partly on computerized paper-forms.

To ensure comparability of responses, participants were first introduced to the clinical definition of LIS and of disorders of consciousness and were then asked to provide yes/no responses to 16 questions related to these conditions. The presentations did not describe LIS and disorders of consciousness in detail, nor did they refer to rare but interesting case studies that may have influenced the respondents' beliefs regarding these states. Demographic data referring to age, gender, profession, nationality and religiosity were recorded. This study here reports the replies obtained from European physicians, other clinicians and other conference attendants to the questions: 'Do you think that patients in a LIS can feel pain?'; 'Do you think that treatment can be stopped in patients in chronic LIS?'; 'Would you like to be kept alive if you were in chronic LIS?' As LIS can be often misdiagnosed for a disorder of consciousness, the authors were also interested in how participants perceive it in comparison with these conditions. Therefore, the item 'Being in a chronic LIS is worse than being in a VS or in a MCS for the family/for the patient?' was included. The remaining

questions related to consciousness, pain and end-of-life issues in disorders of consciousness have been reported before [23– 26]. Major responses on these items are summarized in Online Supplementary Table I. Nationalities were first categorized into European and non-European respondents. For European respondents, there was a further classification into three geographic regions across Europe based on previous criteria [27]: North (Belarus, Denmark, Finland, Germany, Ireland, Lithuania, Netherlands, Norway, Poland, Sweden, UK), Central (Austria, Belgium, Bosnia, Czech Republic, Hungary, Luxembourg, Romania, Serbia, Slovakia, Slovenia, Switzerland) and South (Albania, Bulgaria, Croatia, Cyprus, France, Greece, Italy, Malta, Portugal, Spain, the former Yugoslav Republic of Macedonia). Religiosity was defined as the belief in a personal belonging an institutionalized to (e.g. Christianity, Islam, Judaism) independently of practicing.

Statistical analyses were performed using SPSS v.20 software package. Chi-square tests assessed differences within and between categorical variables. Multivariate logistic regressions (method: enter) were used to examine and test the associations of the odds for agreement with the questions with four predictor variables (age, gender, European region, profession and religiosity). 'Northern' Europe was set as a reference category for European region based on previous findings that withholding and withdrawing therapy in the intensive care unit (than using cardiopulmonary resuscitation) was most common in northern countries [27]. In that respect, it was interesting to see how much respondents from the other two European regions agreed with the attitudes of northern Europeans concerning treatment limitation in locked-in syndrome. Additionally, 'physicians' were selected as the reference category for professional background because physicians are critically involved in decisions about their patients (pain management, options for euthanasia). As such, the interest was in estimating the consent or deviation from medically-based opinions. The outcome variable was the dichotomy 'agreement' vs. 'disagreement'. Results were considered significant at p < 0.05 (two-sided). The study was approved by the ethics committee of the University of Liège. Completion of the questionnaire was voluntary, anonymous and was considered as consent for participation in the survey.

Results

In total, 4410 records were collected. The sample was comprised of European respondents (n = 3684, 84%), non-European respondents (n = 415, 9%) and respondents of unknown nationality (n = 311, 7%). It was decided to restrict the analysis only to the group of European respondents due to unequal group sizes between Europeans and non-Europeans (as a result of attending mainly European conferences) and because ethical issues in medicine are sufficiently distinct between Europe and other world regions. From this sample, records with missing data for age (n = 121), gender (n = 81)and profession (n = 150) were discarded. The final study sample included 3332 physicians, other clinicians and other professionals coming from 33 European countries (see Table I for demographic data).



Table I. Demographics of survey participants (n = 3332).

Age (years), mean \pm SD (range)	$35 \pm 16 \ (14-88)$
Gender, n (%)	
Women	1903 (57%)
Men	1429 (43%)
Profession, n (%)	
Physicians ¹	1110 (33%)
Other clinicians ²	600 (18%)
Other professionals ³	1622 (49%)
Religiosity, n (%)	
Religious respondents	1582 (47%)
Non-religious respondents	1585 (47%)
Missing data	165 (6%)
European geographic region	
North	590 (18%)
Central	1614 (48%)
South	1115 (33%)
Missing data	13 (1%)

¹Sample mainly comprised of neurologists (35%), psychiatrists (13%), physicians who did not specify their background (37%) and physicians of other medical disciplines (15%).

Table II. Descriptive data of responses to the questionnaire items concerning attitudes towards locked-in syndrome (LIS; n = 3332).

Item	Response	Frequency (%)
Do you think that patients in a LIS can feel pain?	Yes No Missing data	2995 (90%) 292 (9%) 45 (1%)
Do you think that treatment can be stopped in patients in chronic LIS?	Yes No Missing data	789 (24%) 2473 (74%) 70 (2%)
Would you like to be kept alive if you were in chronic LIS?	Yes No Missing data	1412 (42%) 1825 (55%) 95 (3%)
Being in a chronic (i.e. > 1 year) in LIS is worse than being in a VS or in a MCS for the family?	Yes No Missing data	1333 (40%) 1875 (56%) 124 (4%)
Being in a chronic (i.e. > 1 year) in LIS is worse than being in a VS or in a MCS for the patient?	Yes No Missing data	1963 (59%) 1258 (38%) 111 (3%)

As a whole, the vast majority (90%) agreed that patients in LIS can feel pain (Table II). Logistic regression analysis showed that professional background and European region were the variables that best explained the data variance. More specifically, other professionals (compared to physicians; Figure 1) and respondents from Central Europe (compared to Northern European respondents) agreed less with the statement that patients in LIS feel pain (Table III). Among those who negated pain perception (9%), the majority were students and pupils (n = 175, 60%) but also physicians (n = 81, 28%)and other clinicians (n = 36, 12%).

In terms of attitudes towards end-of-life issues, the majority of respondents (74%) opposed to treatment withdrawal from patients in a chronic LIS (Table II).

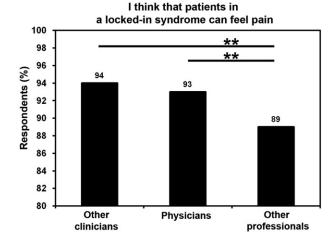


Figure 1. Professional background mediates opinions about pain perception in locked-in syndrome (LIS). Pain perception in patients in LIS was supported mostly by other clinicians (e.g. psychologists, nurses) and physicians (e.g. neurologists, psychiatrists). Fewer professionals of a background other than healthcare-related (e.g. students, engineers) recognized pain perception in patients in LIS (**p < 0.001).

Southern Europeans and religious respondents disagreed more with treatment withdrawal compared to Northern and non-religious respondents, respectively (Figure 2; Table III). When the end-of-life question was addressed personally, there was dissociation between general and personal preferences: more participants wished to end their lives if they imagined themselves in a chronic LIS (Figure 3). Those who wished to die were mainly other clinicians, Central and Southern Europeans and women. On the contrary, religious respondents had higher chances to express wishes to be kept alive when compared to non-religious (Table III).

More of respondents endorsed that being in a chronic LIS was worse than VS or MCS for patients (59%) than they thought for the families (40%, p < 0.001).

Discussion

This study reports results of a close-ended survey of European physicians, other clinicians and other professionals on questions regarding the LIS. The aim was to describe thirdperson attitudes towards pain and end-of-life issues in patients in LIS and determine the underlying characteristics which mediate opinions. Initially, it was found that a vast majority (90%) considered that patients in LIS feel pain, which is in accordance with what patients self-report [15, 19, 20, 28]. Nevertheless, 9% of respondents negated pain perception in patients in LIS. Although the majority (60%) of those who did not recognize pain perception was of other professional background, 28% were physicians. For the other professionals, reduced exposure to LIS can account for their misconception of pain perception in this condition. Indeed, misunderstandings around LIS are frequent [29], possibly because the syndrome is rare. However, public information can be fraught with misconceptions even for more better known conditions, such as the VS [30]. Interestingly here, when LIS was compared to disorders of consciousness, participants considered LIS to be worse than being in a VS or MCS, but more so for the patient (59%) than for the families



²Sample mainly comprised of psychologists (28%), nurses (25%), speech therapists (14%), physical therapists (12%) and other disciplines (21%).

³Sample mainly comprised of university students (57%), school pupils (15%), researchers/scientists (5%) and others who did not specify their background (23%).

1212 A. Demertzi et al. Brain Inj, 2014; 28(9): 1209-1215

Table III. Logistic regression analyses (method: enter) of agreement with the questionnaire items concerning locked-in syndrome (LIS) on participants' personal characteristics (predictor variables).

Predictor variable	I think patients in a LIS feel pain (Odds ratio, 95% CI)	I think that treatment can be stopped in patients in chronic LIS (Odds ratio, 95% CI)	I would like to be kept alive if I were in chronic LIS (Odds ratio, 95% CI)
Age ¹	0.99 (0.98–1.00)	1.00 (0.99–1.00)	1.00 (0.99–1.00)
Women	1.02 (0.79–1.33)	0.96 (0.80–1.15)	0.85 (0.72-0.99)*
North Europe	1	1	1
Central Europe	0.67 (0.46–0.99)*	1.12 (0.89–1.41)	0.72 (0.59-0.89)*
South Europe	0.73 (0.49–1.10)	0.65 (0.50-0.84)**	0.72 (0.58-0.90)*
Physicians	1	1	1
Other clinicians	1.08 (0.70–1.66)	1.03 (0.78–1.34)	0.79 (0.63-0.99)*
Other professionals	0.58 (0.42-0.81)**	1.30 (1.03–1.63)*	1.13 (0.93–1.36)
Religious	1.10 (0.85–1.41)	0.50 (0.42–0.60)**	1.69 (1.46–1.96)**

Predicted response: 'agreement'. An odds ratio higher than 1 signifies more agreement with the statement, whereas an odds ratio less than 1 notifies less agreement (*p < 0.05, **p < 0.001).

¹Continuous variable: the odds ratio equals the relative change in the odds ratio when the variable is increased by one unit. LIS, locked-in syndrome; CI, confidence interval.

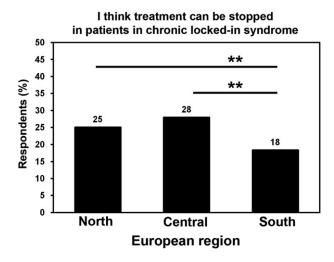


Figure 2. Geographic region mediates attitudes towards end-of-life in patients in a chronic locked-in syndrome (**p < 0.001).

(40%). The inverse was identified for the VS, where participants found it worse than death mostly for families than for the patients themselves [25]. This might be due to the fact that patients in LIS are aware yet completely dependent on around-the-clock personal care, so their daily life activities are extremely restricted (e.g. they need to rely on help if they want to go somewhere, watch TV, read a book, use the toilet, etc.). Because patients in LIS are aware of their condition, in contrast to VS and MCS patients who do not reach this level of self-awareness, the situation may then be judged worse for the patients [31]. For physicians, the findings corroborate a recent a survey among German neurologists, where only 86% ascribed pain perception to patients in LIS [32]. As a result, these clinicians can be expected to act according to their convictions and under-treat pain [14, 19]. In light of largely intact cognitive function in LIS [3, 33, 34], insufficient management of pain can have important medico-ethical implications, such as reduced satisfaction with quality of life on the patient's behalf [15, 20, 35]. It should be noted that, before respondents were presented with this questionnaire item, no official definition of pain was provided. Hence, it can be argued that those participants who negated pain perception

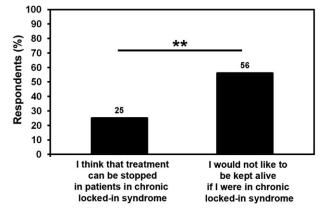


Figure 3. Dissociation in respondents' attitudes between general and personal preferences towards locked-in syndrome (LIS). Although few respondents endorsed treatment withdrawal in patients in LIS, more than half wished not to be kept alive if they were in a chronic condition of LIS (numbers are based on cumulative percentages, i.e. missing data are discarded).

in patients in LIS equated pain to nociception, namely 'the neural processes of encoding and processing noxious stimuli' [36]. However, it is thought that when participants responded to this item they considered pain as the physical discomfort that patients experience, similar to what patients themselves rate as painful, namely the unpleasant physical sensations including itchiness, stiffness, numbness and aches (i.e. the unpleasant physical sensations including itchiness, stiffness, numbness and aches [35]).

It was further found that the majority (75%) of respondents were opposed to stopping treatment in patients in LIS. Although treatment was not explicitly defined, it mainly referred to artificial nutrition and hydration and invasive ventilation, which are frequently needed in patients in LIS. To disagree with withdrawal of treatment in LIS seems reasonable, especially when one considers that these patients retain their cognitive abilities, including emotional function. Indeed, evidence from patients' self-reports holds that, although suicidal thoughts can be present in the initial stages of the syndrome, patients in LIS generally score satisfactory wellbeing with the passage of time [18, 37]. For instance, in a group of long-term survival, all patients wished to have



life-sustaining treatment continued [38]. Similarly, in the longest surviving cohort of patients who were studied for 11 years, 54% had never considered euthanasia [14]. More recently, in a questionnaire survey with 65 patients, the majority (72%) professed 'good' quality-of-life and only 7% expressed wishes for euthanasia [20]. Here, we also identified that participants had more chances to oppose treatment withdrawal if they held religious beliefs and were from the southern Europe. The findings corroborate a past European survey among intensivists, according to which withdrawing treatment was most commonly used in northern and central European countries and occurred more often if the physician had no religious affiliation [27]. The strength of religious faith was also found to influence attitudes towards treatment limitation among (UK) doctors. In this study, non-religious clinicians would continue deep sedation until death, would intend to hasten death and would support legalizing assisted suicide [39].

Interestingly, a quarter of the surveyed participants considered that treatment can be stopped in patients with chronic LIS. Although it might seem surprising to endorse the possibility for conscious patients to hasten death, the presence of consciousness alone does not always work in favour of patients' best interest because it jeopardizes good quality of life [31]. Indeed, in the latest survey among patients in LIS, almost half of the respondents who professed happiness did not wish to be resuscitated in case of cardiac arrest [20]. However, the support for cessation of treatment in LIS was less frequent among German neurologists: 81% were in favour of ceasing life-sustaining treatment in LIS 'under certain circumstances' (an answer option not available in this current study) and an additional 10% were willing to 'always' stop treatments [32]. Possible explanations for these different observations, in addition to the different formulation of the question, include the broader sample used in this study given the important regional differences within Europe [27, 40]. Alternatively, the respondents here could also have recognized the patients' right to autonomy and, hence, supported treatment limitation. As stated by the Belmont report [41], individuals in general should be treated as autonomous agents and persons with diminished autonomy in particular are entitled to protection. In the same line, the American Academy of Neurology recognizes that adult patients with severe and permanent paralysis have the right to make decisions regarding their own healthcare and to accept or to refuse life-sustaining therapy [42]. Because they are cognitively intact [43], patients in LIS are competent to make decisions on whether to consent to life-sustaining treatment or even ask for physician assisted death [44]. As it has also been expressed, it is ethically wrong to keep a conscious tetraplegic patient alive against his/her autonomous will [45]. Of note is that the formulation of the question used (and the use of the expression 'can be stopped') may also have legal rather than ethical connotations. As such, responses could be more likely to be variable based on local law, rather than on actual personal attitude. It would, hence, be of interest for future studies to account for ethical and legal perspectives when evaluating personal opinions.

Interestingly, a great proportion (56%) of respondents would decide differently about end-of-life if they were in LIS.

This is consistent with previous studies where physicians decide differently if they are in a professional role deciding for others than if they are in an existential role deciding for themselves [46-48]. Therefore, clinical decision-making seems to be fundamentally different when one decides for oneself or gives advice to others [49, 50]. One explanation would be that the preference not to undergo life-prolonging treatment stems from the fear of a profound identity change due to modified body image. In other words, when healthy individuals would imagine their bodies severely paralyzed in LIS, they would report a discontinuity in their personal identity after the imagined acute loss of motor control [12]. However, patients' bodies continue to live after their accidents, implying that identity in patients in LIS is primarily socially constituted [51, 52]. As such, the loss of independent function, control and mobility, which eventually may lead to social isolation [53], could also have been the reasons that the respondents refused more frequently to be kept alive in a chronic LIS. Indeed, patients in LIS profess unhappiness when they are dissatisfied with mobility in the community and with recreational activities [20]. These observations are of importance because of the occurrence of early counselling regarding withdrawal of care based on physician attitudes or due to an incorrect diagnosis of LIS [54].

Conclusions

The present survey indicates divided attitudes on pain and end-of-life issues concerning the LIS. Although the results cannot be interpreted as simply mirroring current practices in the clinical environment or general public attitudes, they raise important questions about the attitudes embedded in the care offered for patients. Ethical responses to dilemmas involving patients in LIS should take into account diverging attitudes of stakeholders and resonate with calls for greater awareness about implicit attitudes entertained by medical professionals in the care offered to these patients [55]. Further studies should investigate how medical professionals and others involved in the healthcare of patients in LIS come to their attitudes and how these attitudes shape their decisions. Ultimately, an important feature of the LIS is that the patients are usually able to express their own preferences and communicate about them, hence doctors and relatives should use this chance to make structured efforts to understand and act in accordance with patient preference.

Acknowledgements

A.D. is a Postdoctoral Researcher at the Belgian National Funds for Scientific Research (F.N.R.S.), R.J.J. is an Assistant Professor for medical ethics at the University of Munich, E.R. receives a career award from the Fonds de recherche du Québec – Santé, S.L. is Research Director at the Belgian National Fund of Scientific Research (F.N.R.S.). This work was further supported by the European Commission, the James McDonnell Foundation, the European Space Agency, Mind Science Foundation, the French Speaking Community Concerted Research Action, the Belgian Interuniversity Attraction Pole, the Public Utility Foundation 'Université Européenne du Travail', 'Fondazione Europea di Ricerca Biomedica' and the University and University Hospital of



A. Demertzi et al. Brain Inj, 2014; 28(9): 1209-1215

Liège. The authors report no conflicts of interest. The authors alone are responsible for the content and writing of the paper.

Declaration of interest

The authors report no conflicts of interest. The authors alone are responsible for the content and writing of this article.

References

- 1. American Congress of Rehabilitation Medicine. Recommendations for use of uniform nomenclature pertinent to patients with severe alterations of consciousness. Archives of Physical Medicine and Rehabilitation 1995;76:205-209.
- 2. Bauer G, Gerstenbrand F, Rumpl E. Varieties of the locked-in syndrome. Journal of Neurology 1979;221:77-91.
- Schnakers C, Perrin F, Schabus M, Hustinx R, Majerus S, Moonen G, Boly M, Vanhaudenhuyse A, Bruno MA, Laureys S. Detecting consciousness in a total locked-in syndrome: an active event-related paradigm. 2009;15:271-277.
- Demertzi A, Vanhaudenhuyse A, Bruno M-A, Schnakers C, Boly M, Boveroux P, Maquet P, Moonen G, Laureys S. Is there anybody in there? Detecting awareness in disorders of consciousness. Expert Review of Neurotherapeutics 2008;8:1719-1730.
- 5. Jennett B, Plum F. Persistent vegetative state after brain damage. A syndrome in search of a name. Lancet 1972;1:734–737.
- Laureys S, Celesia G, Cohadon F, Lavrijsen J, Leon-Carrrion J, Sannita WG, Sazbon L, Schmutzhard E, von Wild KR, Zeman A, et al. Unresponsive wakefulness syndrome: a new name for the vegetative state or apallic syndrome. BMC Medicine 2010;8:68.
- 7. Giacino JT, Kalmar K, Whyte J. The JFK Coma Recovery Scale-Revised: measurement characteristics and diagnostic utility. Archives of Physical Medicine and Rehabilitation 2004;85: 2020-2029.
- Giacino JT, Ashwal S, Childs N, Cranford R, Jennett B, Katz DI, Kelly JP, Rosenberg JH, Whyte J, Zafonte RD, et al. The minimally conscious state: definition and diagnostic criteria. Neurology 2002; 58:349-353.
- 9. Chin AE, Hedberg K, Higginson GK, Fleming DW. Legalized physician-assisted suicide in Oregon-the first year's experience. New England Journal of Medicine 1999;340:577-583.
- 10. Carr AJ, Gibson B, Robinson PG. Measuring quality of life: is quality of life determined by expectations or experience? British Medical Journal 2001;322:1240-1243.
- 11. Warren N, Manderson L. Reframing disability and quality of life: contextual nuances. In: Warren N, Manderson L, editors. Reframing disability and quality of life: A global perspective. Dordrecht: Springer; 2013. pp 1-16.
- 12. Nizzi MC, Demertzi A, Gosseries O, Bruno M-A, Jouen F, Laureys S. From armchair to wheelchair: how patients with a locked-in syndrome integrate bodily changes in experienced identity. Consciousness and Cognition 2012;21:431-437.
- 13. Bruno M-A, Pellas F, Schnakers C, Van Eeckhout P, Bernheim J, Pantke KH, Damas F, Faymonville M-E, Moonen G, Goldman S, et al. [Blink and you live: The locked-in syndrome.]. Revue Neurologique 2008;164:322-335.
- 14. Doble JE, Haig AJ, Anderson C, Katz R. Impairment, activity, participation, life satisfaction, and survival in persons with lockedin syndrome for over a decade: follow-up on a previously reported cohort. The Journal of Head Trauma Rehabilitation 2003;18: 435-444.
- 15. Lulé D, Zickler C, Hacker S, Bruno M-A, Demertzi A, Pellas F, Laureys S, Kubler A. Life can be worth living in locked-in syndrome. Progress in Brain Research 2009;177:339-351.
- Katz RT, Haig AJ, Clark BB, DiPaola RJ. Long-term survival, prognosis, and life-care planning for 29 patients with chronic locked-in syndrome. Archives of Physical Medicine and Rehabilitation 1992;73:403-408.
- 17. Kubler A, Winter S, Ludolph AC, Hautzinger M, Birbaumer N. Severity of depressive symptoms and quality of life in patients with amyotrophic lateral sclerosis. Neurorehabilitation and Neural Repair 2005;19:182-193.

18. Albrecht GL, Devlieger PJ. The disability paradox: high quality of life against all odds. Socal Science and Medicine 1999;48:977-988.

- 19. Laureys S, Pellas F, Van Eeckhout P, Ghorbel S, Schnakers C, Perrin F, Berre J, Faymonville M-E, Pantke K-H, Damas F, et al. The locked-in syndrome: what is it like to be conscious but paralyzed and voiceless? Progress in Brain Research 2005;150: 495-511.
- 20. Bruno M-A, Bernheim J, Ledoux D, Pellas F, Demertzi A, Laureys S. A survey on self-assessed well-being in a cohort of chronic locked-in syndrome patients: happy majority, miserable minority. British Medical Journal Open 2011;1:1-9.
- Jennett B. Attitudes to the permanent vegetative state. In: Jennett B. editor. The vegetative state. Medical facts, ethical and legal dilemmas. Cambridge: Cambridge University Press; 2002. pp 97-125.
- 22. Zeman A. What in the world is consciousness? Progress in Brain Research 2005;150:1-10.
- Demertzi A, Liew C, Ledoux D, Bruno M-A, Sharpe M, Laureys S, Zeman A. Dualism persists in the science of mind. Annals of the New York Academy of Sciences 2009;1157:1-9.
- Demertzi A, Schnakers C, Ledoux D, Chatelle C, Bruno M-A, Vanhaudenhuyse A, Boly M, Moonen G, Laureys S. Different beliefs about pain perception in the vegetative and minimally conscious states: a European survey of medical and paramedical professionals. Progress in Brain Research 2009;177:329-338.
- 25. Demertzi A, Ledoux D, Bruno M-A, Vanhaudenhuyse A, Gosseries O, Soddu A, Schnakers C, Moonen G, Laureys S. Attitudes towards end-of-life issues in disorders of consciousness: a European survey. Journal of Neurology 2011;258:1058-1065.
- 26. Demertzi A, Racine E, Bruno M-A, Ledoux D, Gosseries O, Vanhaudenhuyse A, Thonnard M, Soddu A, Moonen G, Laureys S. Pain perception in disorders of consciousness: neuroscience, clinical care, and ethics in dialogue. Neuroethics 2013;6:37-50.
- Sprung CL, Cohen SL, Sjokvist P, Baras M, Bulow H-H, Hovilehto S, Ledoux D, Lippert A, Maia P, Phelan D, et al. End-of-life practices in European intensive care units: the Ethicus Study. The Journal of the American Medical Association 2003;290:790-797.
- Wilson BA, Hinchcliffe A, Okines T, Florschutz G, Fish J. A case study of locked-in-syndrome: psychological and personal perspectives. Brain Injury 2011;25:526-538.
- 29. Chisholm N, Gillett G. The patient's journey: living with locked-in syndrome. British Medical Journal 2005;331:94-97.
- Racine E, Amaram R, Seidler M, Karczewska M, Illes J. Media coverage of the persistent vegetative state and end-of-life decisionmaking. Neurology 2008;71:1027-1032.
- 31. Kahane G, Savulescu J. Brain damage and the moral significance of consciousness. Journal of Medicine and Philosophy 2009;34:
- 32. Kuehlmeyer K, Racine E, Palmour N, Hoster E, Borasio GD, Jox RJ. Diagnostic and ethical challenges in disorders of consciousness and locked-in syndrome: a survey of German neurologists. Journal of Neurology 2012;259:2076-2089.
- Combaz A, Chatelle C, Robben A, Vanhoof G, Goeleven A, Thijs V, Van Hulle MM, Laureys S. A comparison of two spelling brain-computer interfaces based on visual P3 and SSVEP in lockedin syndrome. PLoS One 2013;8:e73691.
- Stoll J, Chatelle C, Carter O, Koch C, Laureys S, Einhauser W. Pupil responses allow communication in locked-in syndrome patients. Current Biology 2013;23:R647-R648.
- 35. Skevington SM. Investigating the relationship between pain and discomfort and quality of life, using the WHOQOL. Pain 1998;76: 395-406.
- 36. Loeser JD, Treede R-D. The Kyoto protocol of IASP basic pain terminology. Pain 2008;137:473-477.
- Post MW, de Witte LP, van Asbeck FW, van Dijk AJ, Schrijvers AJ. Predictors of health status and life satisfaction in spinal cord injury. Archives of Physical Medicine and Rehabilitation 1998;79: 395-401.
- Anderson C, Dillon C, Burns R. Life-sustaining treatment and locked-in syndrome. Lancet 1993;342:867-868.
- Seale C. The role of doctors' religious faith and ethnicity in taking ethically controversial decisions during end-of-life care. Journal of Medical Ethics 2010;36:677-682
- Ganz FD, Benbenishty J, Hersch M, Fischer A, Gurman G, Sprung CL. The impact of regional culture on intensive care end of



- life decision making: an Israeli perspective from the ETHICUS study. Journal of Medical Ethics 2006;32:196-199.
- 41. US National Commission for the Protection of Human Subjects of Biomedical and Behavioral Research. The Belmont Report: Ethical guidelines for the protection of human subjects of research. Washington DC: U.S. Government Printing Office;
- 42. American Academy of Neurology Ethics and Humanities Subcommittee. Position statement: certain aspects of the care and management of profoundly and irreversibly paralyzed patients with retained consciousness and cognition. Neurology 1993;43:222-223.
- Schnakers C, Majerus S, Goldman S, Boly M, Van Eeckhout P, Gay S, Pellas F, Bartsch V, Peigneux P, Moonen G, et al. Cognitive function in the locked-in syndrome. Journal of Neurology 2008; 255:323-330.
- Bernat JL. Ethical issues in neurology. Boston, MA: Butterworth Heinemann; 2002.
- Kompanje EJO. Letters to the Editor: end-of-life decision-making in patients with Locked-in syndrome. Internal Medicine Journal 2010:40:607-608
- M, Ogden J. Do GPs practice what they preach? A questionnaire study of GPs' treatments for themselves and their patients. Patient Education and Counseling 2005;56: 112-115.
- 47. Mendel R, Hamann J, Traut-Mattausch E, Buhner M, Kissling W, Frey D. 'What would you do if you were me, doctor?': randomised trial of psychiatrists' personal v. professional perspectives on

- treatment recommendations. British Journal of Psychiatry 2010; 197:441-447.
- 48. Racine E, Dion M-J, Wijman CAC, Illes J, Lansberg MG. Profiles neurological outcome prediction among intensivists. Neurocritical Care 2009;11:345-352.
- 49. Kray LJ. Contingent weighting in self-other decision making. Organizational Behavior and Human Decision Processes 2000;83:
- 50. Zikmund-Fisher BJ, Sarr B, Fagerlin A, Ubel PA. A matter of perspective: choosing for others differs from choosing for yourself in making treatment decisions. Journal of General Internal Medicine 2006;21:618-622.
- 51. Kyselo M. Locked-in Syndrome and BCI Towards an Enactive Approach to the Self. Neuroethics 2013;6:579–591.
- Varela FJ, Thompson E, Rosch E. The embodied mind: Cognitive science and human experience. Cambridge, MA: MIT Press; 1991.
- Ganzini L, Block S. Physician-assisted death-a last resort? New England Journal of Medicine 2002;346:1663-1665.
- Posner J, Saper C, Schiff N, Plum F. Consciousness, mechanisms underlying outcomes, and ethical considerations. In: Posner J, Saper C, Schiff N, Plum F, editors. Plum and Posner's diagnosis of stupor and coma. New York: Oxford University Press; 2007. pp 341-385.
- Racine E. Pragmatic neuroethics: the social aspects of ethics in disorders of consciousness. In: Bernat JL, Beresford HR, editors. Handbook of Clinical Neurology: Ethical and Legal Issues in Neurology. Amsterdam: Elsevier; 2013. p 356–372.

Supplementary Materials

A Supplementary Table for this article is available online.

