

Best Practice & Research Clinical Haematology Vol. xx, No. xxx, pp. 1–17, 2006 doi:10.1016/j.beha.2006.06.002 available online at http://www.sciencedirect.com



The immune system as a foundation for immunologic therapy and hematologic malignancies: a historical perspective

Frédéric Baron

Research assistant, National Fund for Scientific Research, Belgium Fred Hutchinson Cancer Research Center, and the University of Liège, Belgium

Rainer Storb^{*} MD

Fred Hutchinson Cancer Research Center, 1100 Fairview Ave N, D1-100, PO Box 19024, Seattle, WA 98109-1024, USA, and the University of Washington, Seattle, USA

In this review we aim to provide a historical overview of the immunotherapeutic approaches which have been developed for the treatment of hematological malignancies. After briefly summarizing the development of the theory of cancer immune surveillance, we describe how initial studies discovering the efficacy of the immune-mediated graft-versus-tumor effects after allogeneic hematopoietic cell transplantation led to new transplantation approaches (termed non-myeloablative transplantation) relying almost exclusively on graft-versus-tumor effects for tumor eradication. We then summarize important steps in the development of tumor vaccines and autologous adoptive immunotherapy in patients with hematological malignancies. Finally, we describe historical discoveries leading to the recent success with monoclonal antibodies as treatment for lymphomas, chronic lymphocytic leukemia, and acute myeloid leukemia.

Key words: hematopoietic cell transplantation; immunotherapy; graft-versus-tumor effects;
 monoclonal antibody.

The notion of immunologic surveillance was first hypothesized in 1909 by Paul Ehrlich who proposed that during fetal and post-fetal development aberrant cells occurred frequently, but were eliminated or remained latent due to control by the immune system.^{1,2} Fifty years later, Thomas and Burnet developed the 'immunologic surveillance' theory which proposed that, under normal circumstances, the immune system

^{47 *} Corresponding author. Address: Fred Hutchinson Cancer Research Center, 1100 Fairview Ave N, D1-100,

PO Box 19024, Seattle, WA 98109-1024, USA. Tel.: +1 206 667 4875; Fax: +1 206 667 6124.
 E-mail address: rstorb@fhcrc.org (R. Storb).

⁵⁰ I521-6926/\$ - see front matter © 2006 Elsevier Ltd. All rights reserved.

2 F. Baron and R. Storb

51 destroyed cancer cells when they were still in the early stages of tumor formation, probably because tumor cells differed antigenically from normal cells.³⁻⁵ Among the 52 53 arguments in favor of this theory at that time were (1) the increased incidence of 54 both hematologic and solid tumors observed in thymectomized mice and patients 55 with primary immunodeficiencies; (2) the increased incidence of neoplasia in patients 56 given immunosuppressive therapy (for example after organ transplantation); and (3) 57 the demonstration that mice could be immunized against syngeneic tumors induced by viruses or chemical carcinogens.⁶ 58

59 Studies in recently characterized athymic nude mice in the 1970s seriously challenged the cancer immunosurveillance theory.² Indeed, although it was evident that 60 thymus-deficient mice had increased incidences of lymphoma and virally induced tu-61 62 mors, they were not more susceptible to spontaneous or chemically induced tumors. 63 These observations led to a progressive loss of interest in the immunosurveillance theory. However, the theory was resurrected in the 1990s because of four key observa-64 tions.^{8,9} First, interferon- γ (IFN- γ) was shown to prevent both chemically induced and 65 spontaneous tumors.¹⁰ Second, mice lacking the perform (perform -/-) gene, and 66 mice deficient for the recombination-activating gene I (RAG-I) or RAG-2 (leading 67 to a complete lack of T cells and B cells without affecting non-lymphoid organs) 68 were shown to develop chemically induced tumors more frequently than their wild-69 type counterparts.^{11,12} Third, further studies in mice demonstrated that both the in-70 71 nate (NK-cell) and adaptative (T-cell) immune systems could be implicated in immune 72 surveillance, since mice deficient for NK cells, T cells, NK/T cells, IFN- γ or interleukin 73 12 (IL12) all had increased susceptibilities to tumors (reviewed by Dunn et al).^{8,9} 74 Finally, it was proposed that the immune system not only protected hosts again tumor 75 development, but also facilitated outgrowth of tumors with reduced immunogenicity 76 (the tumor editing hypothesis, recently reviewed by Dunn et al).⁹

Although documented in mice, the importance of cancer immune surveillance in humans for prevention of non-viral tumors has remained highly controversial.^{8,9} Nevertheless, a significant role for cancer immune surveillance in humans has been suggested by epidemiological data showing increased incidences of both lymphoma and various carcinomas in solid-organ graft recipients given immunosuppressive therapy¹³ and in patients with acquired immune deficiency syndromes.¹⁴

83 In parallel with - and with no initial relation to - the immune surveillance theory, 84 allogeneic hematopoietic cell transplantation (HCT) was introduced by Thomas et al and Mathé et al as potential treatment for patients with hematologic malignancies. ^{15–17} 85 86 While the aim of the procedure was initially to administer supra-lethal doses of 87 irradiation with the hope of destroying all leukemic or abnormal cells¹⁶, it was rec-88 ognized in the late 1970s that allogeneic immunocompetent cells transplanted with 89 the stem cells mediated therapeutic anti-tumor effects which were independent of the action of the irradiation, termed graft-versus-tumor effects.^{18,19} These observations 90 91 encouraged the study of new strategies of immune therapy for hematological 92 malignancies via infusions of T cells specific for tumor antigens, or via vaccination against 93 leukemia-associated antigens (see the excellent review by Morris et al).²⁰

94In addition to the progress made with cellular-based immunotherapy, advances in the95field of tumor-targeting monoclonal antibodies (mAbs) have taken place in recent years,96as illustrated by the development of chimeric mAbs targeting the CD20 antigen, which97are now used in all types of B-cell non-Hodgkin lymphomas (NHLs)²¹, or CD52 or98CD33 antigens, used increasingly for the treatment of chronic lymphocytic leukemia99(CLL)²² or acute myeloid leukemia (AML)^{23,24} respectively. In addition, β-emitting radio-100nuclides conjugated to mAb directed against the CD45 antigen (expressed on all

Immunotherapy of hematologic malignancies 3

hematopoietic cells) have been investigated as a way of increasing the anti-leukemic po tency of conditioning regimens for HCT without inducing undue systemic toxicities.^{25,26}

The aim of this chapter is to provide a brief historical overview of immunotherapeutic approaches developed to treat hematological malignancies. We have divided the chapter into three sections: (1) immunotherapy with allogeneic HCT; (2) autologous cell-based immunotherapy and vaccines; and (3) antibody-based therapies. However, these strategies are not independent from each other, as illustrated by recent studies combining mAbs with allogeneic HCT.^{25–27}

109 110

111IMMUNOTHERAPY WITH ALLOGENEIC HEMATOPOIETIC112CELL TRANSPLANTATION

113 114 115

Demonstration of graft-versus-tumor effects in rodents and humans

116 Several studies have demonstrated graft-versus-tumor effects in rodent models. In 117 1957 Barnes and Loutit first showed that mice with leukemia could not be cured by 118 total body irradiation (TBI, 9.5 Gy) and infusion of syngeneic marrow, whereas mice 119 given allogeneic marrow after the same dose of TBI survived for longer periods of 120 time without evidence of leukemia, although eventually almost uniformly dying of graft-versus-host disease (GVHD).²⁸ They proposed that a reaction of the donor mar-121 122 row killed leukemic cells. This reaction was termed graft-versus-leukemia effect by G. Mathe in 1965.¹⁷ Further studies showed that, while transplantation of H-2-incompat-123 124 ible marrows caused GVHD and prevented leukemia relapses, transplantation of immunocompetent cells from syngeneic or from H-2-identical murine donors did not 125 126 cause GVHD, but did not produce detectable graft-versus-tumor effects either.²⁹

127 The first evidence for graft-versus-tumor effects in humans came from a study pub-128 lished in 1979 showing a 2.5-fold lower risk of leukemic relapse rates in allogeneic marrow recipients who developed acute GVHD in comparison with those who did not.¹⁸ 129 130 However, this did not translate into improved progression-free survival, since acute 131 GVHD was associated with increased non-relapse mortality. Two years later, the 132 same authors observed that chronic GVHD, a disease mimicking autoimmune disor-133 ders and generally occurring late after HCT, was also associated with a reduced risk 134 of leukemic relapse and improved progression-free survival in patients with advanced acute leukemia given allogeneic marrow grafts.¹⁹ Interestingly, the highest survival rate 135 136 was observed in patients with chronic GVHD who did not have acute GVHD (de novo 137 chronic GVHD, Figure 1). The anti-leukemic effects of acute and chronic GVHD were 138 confirmed in 1990 in a large study from the International Bone Marrow Transplant Registry (IBMTR).³⁰ Further, patients given syngeneic marrow were shown to have in-139 140 creased risks of relapse in comparison to patients given allogeneic marrow who did not develop GVHD, demonstrating that graft-versus-tumor effects could be dissoci-ated from clinically apparent GVHD.^{18,30} Finally, the important role of donor T cells 141 142 143 in the graft-versus-tumor effect was highlighted by reports demonstrating that, although the incidence of GVHD was decreased following transplantation of T-cell-144 depleted marrow, graft failure and leukemia relapse were significantly increased by this procedure. $^{30-32}$ 145 146

First attempts at increasing graft-versus-tumor effects in patients with high-risk leukemia by shortening the duration of post-grafting immunosuppression or by infusing donor buffy coats early after transplantation were not successful because of increased incidence of severe acute GVHD and increased non-relapse mortality.³³

151

152 153 154

155

156 157 158

159

160 161 162

163

164 165 166

167

172

173

179

180 181

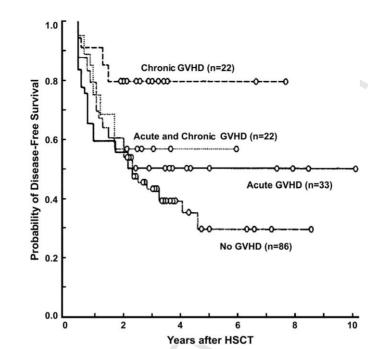


Figure 1. Disease-free survivals of patients with hematological malignancies given cyclophosphamide and high-dose total body irradiation (TBI), HLA-matched related hematopoietic cell transplantation (HCT), and methotrexate (MTX) for prevention of graft-versus-host disease (GVHD). Data in patients with and without acute and chronic GVHD are shown. Modified from Weiden et al (1981, New England Journal of Medicine **304**: 1529–1533) with permission.

Donor lymphocytes infusion (DLI)

Given the primary role of donor T cells in the graft-versus-tumor effect 30-32 and the 182 observation that patients who relapsed after transplantation occasionally achieved 183 complete remission during flares of GVHD activity³⁴, Kolb et al³⁵ investigated the 184 efficacy of donor lymphocyte infusions (DLI) in patients with leukemia relapse after 185 allogeneic transplantation. The induction of durable complete remissions by DLI in 186 a number of patients with either acute or chronic leukemia^{36,37}, multiple myeloma³⁸, 187 or lymphomas³⁹ demonstrated that graft-versus-tumor effects were capable of erad-188 icating hematological malignancies, even in the absence of preceding chemotherapy. 189

Two large multicenter studies^{37,40} have analyzed outcomes after DLI in more than 400 patients with relapse after HCT. DLI induced sustained complete remissions in more than 60% of patients with chronic myeloid leukemia, and in 10–40% of patients with other hematologic malignancies. Acute GVHD and chronic GVHD were each associated with increased probabilities of disease responses⁴⁰, although some patients achieved complete remissions without clinically evident GVHD.^{37,40}

196 197

198

Non-myeloablative and reduced-intensity conditioning

¹⁹⁹ Due to regimen-related toxicities, the use of conventional (myeloablative) allogeneic ²⁰⁰ HCT has been restricted to younger and medically fit patients.^{16,41–43} This is

Immunotherapy of hematologic malignancies 5

unfortunate since the median ages at diagnosis of patients with most hematological malignancies ranges from 65 to 70 years (Table I). Given the increasingly recognized importance of graft-versus-tumor effects for controlling cancer, several groups of investigators have explored allogeneic HCT after reduced-intensity or truly nonmyeloablative conditioning regimens^{44–49} in which some or all the burden of tumor eradication was shifted from high-dose chemoradiotherapy towards graft-versustumor effects.⁵⁰

On the basis of preclinical observations in a canine model of transplantation⁵¹, we have been investigating a very-low-intensity regimen combining low-dose TBI (2 Gy) with or without added fludarabine (90 mg/m²) and post-grafting immunosuppression with mycophenolate mofetil and cyclosporine.^{46,52,53} To date, more than 800 patients have been given allogeneic HCT after this non-myeloablative conditioning regimen on clinical trials carried out in several centers in the US and Europe, as described in the following paragraphs.

The regimen has been usually very well tolerated, and has been associated with 215 fewer infections⁵⁴ and less transplant-related toxicity55-61 than myeloablative condi-216 217 tioning, despite the fact that non-myeloablative conditioning was offered in older pa-218 tients and those with medical comorbidities. Characteristics of the regimen included modest declines in peripheral-blood cell counts^{46,55}, and gradual replacement of recip-219 ient hematopoiesis by donor-derived hematopoiesis.^{62,63} Acute GVHD of grades II, III 220 and IV was seen in 33%, 10% and 5% of patients given grafts from HLA-matched re-221 lated donors (MRDs), compared with 41%, 9% and 3% in those given grafts from unrelated donors (URDs), respectively.⁶⁴ Chronic GVHD occurred in 43% of MRD and in 45% of URD recipients.⁶⁴ In comparison with patients given myeloablative conditioning, grade II-IV acute GVHD was significantly less frequent in non-myeloablative recipients, but the incidences of chronic GVHD were similar among patients given non-myeloablative or myeloablative conditioning.65

 Table I. Median ages of patients at diagnoses and at hematopoietic cell transplantation (HCT) using myeloablative or non-myeloablative conditioning.

Disease	Median ages of patients (years)				
	Related donors		Unrelated donors		At diagnoses
	Myeloablative conditioning ^a	Non-myeloablative conditioning ^b	Myeloablative conditioning ^a	Non-myeloablative conditioning ^b	(SEERS) ⁴¹
CML	40 ⁴¹	58 ⁷⁰	36 ⁴¹	54 ⁷¹	67
AML	28 ⁴¹	58 ⁷³	33 ⁴¹	57 ⁷³	68
NHL	33 ⁴¹	53.5 ⁶⁸	35 ⁴¹	53.5 ^{a 68}	65
MM	45 ⁴¹	52 ⁶⁷	45 ⁴¹	52 ¹⁰⁶	70
CLL	51 ⁴¹	55 ⁶⁹	46 ⁴¹	58 ⁶⁹	71
HD	29 ⁴¹	37 ¹⁰⁷	28 ⁴¹	37 ¹⁰⁷	34
MDS	40 ⁴¹	62 ⁷³	41 ⁴¹	62 ⁷³	68
Overall	40 ⁴¹	55 ⁶⁴	35 ⁴¹	55 ⁶⁴	-

SEERS, surveillance, epidemiology and end results; CML, chronic myeloid leukemia; AML, acute myeloid leukemia; NHL, non-Hodgkin lymphoma; MM, multiple myeloma; CLL, chronic lymphocytic leukemia; HD, Hodgkin disease; MDS, myelodysplastic syndrome.

^a At the Fred Hutchinson Cancer Research Center (FHCRC).

^b FHCRC consortium.

6 F. Baron and R. Storb

282 283

284

285

286

287

288

289 290

291

292

293 294

295

296

Sustained tumor responses have been seen across all disease categories.^{66–72} Over-251 252 all complete responses in patients with measurable disease at HCT approached 50%^{50,64}, while the remainder of the patients had partial responses or stable disease, 253 254 or experienced disease progression or relapse. Chronic GVHD was associated with 255 decreased relapse/progression (P = 0.006), and better progression-free survival (P = 0.006) 0.003).⁵⁰ However, grades II and III/IV acute GVHD had no statistically significant 256 257 impact on relapse/progression. Instead, acute GVHD was associated with increased 258 non-relapse mortality. In agreement with what was observed after myeloablative conditioning¹⁹, the best progression-free survival was observed in patients with de novo chronic GVHD.⁵⁰ 259 260

261 We have recently reported on the efficacy of allogeneic HCT following non-262 myeloablative conditioning in specific disease categories. Hegenbart et al summarized 263 results of non-myeloablative HCT in 122 patients with acute myeloid leukemia, 117 of whom were ineligible for conventional HCT because of age and/or comorbidities.⁷³ 264 Median age at HCT was 58 (range 17-74) years. Two-year probabilities of overall sur-265 266 vival were 51% for patients transplanted in first complete remission (n = 51), 61% for 267 those transplanted in second remission (n = 39), and 28% for those transplanted be-268 yond second remission (n = 32). Kerbauy et al reported outcomes in 24 patients (median age 58 years) with chronic myeloid leukemia in the first chronic phase (n = 14) or 269 270 beyond the first chronic phase (n = 10) given grafts from HLA-matched related do-271 nors.⁷⁰ Most patients were deemed ineligible for conventional HCT either because 272 of age >65 years (n = 5), or because of comorbidities (n = 15). The 2-year overall sur-273 vival was 70% for patients transplanted in the first chronic phase and 56% for those 274 with more advanced diseases. Most patients with sustained engraftment achieved molecular remissions (Figure 2).^{70,71} Scott et al compared efficacy of HCT after 275 non-myeloablative (n = 38) versus myeloablative conditioning (busulfan and cyclophos-276 phamide, n = 112) in patients over 40 years of age with myelodysplastic syndromes.⁷² 277 278 In multivariate analyses, there were no significant differences in overall survival (HR 279 1.2, P = 0.56), progression-free survival (HR 1.1, P = 0.60), and relapse risk (HR 1.3, 280 P = 0.43) between the non-myeloablative versus myeloablative recipients, suggesting 281 that graft-versus-tumor effects were more important than conditioning intensity in

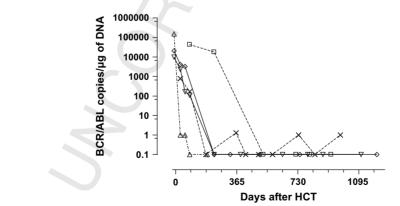
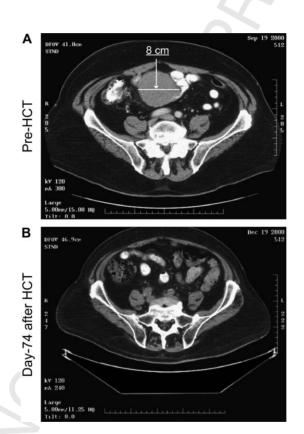


Figure 2. Evolution of BCR/ABL mRNA in four patients with chronic myeloid leukemia (CML-CP#1) and one patient with CML-AP given unrelated grafts after 2 Gy total body irradiation (TBI) and fludarabine. Molecular remissions were achieved 84–524 (median 230) days after hematopoietic cell transplantation (HCT).
 Reprinted from Baron et al (2005, *Biology of Blood and Marrow Transplantation* 11: 272–279) with permission.

Immunotherapy of hematologic malignancies 7

301 preventing relapse in patients with myelodysplastic syndromes. Results in 33 patients 302 with mantle-cell lymphoma given grafts from related (n = 16) or unrelated (n = 17)donors were reported by Maris et al.⁶⁸ Fourteen patients had failed high-dose autol-303 ogous HCT. Of patients with measurable disease at HCT (n = 20), 85% achieved par-304 305 tial (10%) or complete (75%) remissions (Figure 3). Two-year incidences of relapse, 306 non-relapse mortality, overall survival and progression-free survival were 9%, 24%, 307 65%, and 60%, respectively. Finally, Sorror et al reported results of non-myeloablative 308 allogeneic HCT in 64 patients with fludarabine-refractory chronic lymphocytic leuke-309 mia⁶⁹; 44 patients received grafts from related donors, and 20 received grafts from un-310 related donors. Of patients with measurable disease at HCT (n = 61), 67% achieved 311 partial (17%) or complete (50%) remissions. Two-year incidences of relapse, non-relapse



338 339 340

312 313 314

315

316317318319

325 326 327

328 329 330

341

Figure 3. Example of graft-versus-tumor response in a patient with mantle-cell lymphoma treated with al-342 logeneic hematopoietic cell transplantation (HCT) after non-myeloablative conditioning with fludarabine and 343 low-dose (2 Gy) total body irradiation (TBI). At the time of allogeneic HCT the patient had recurrent dis-344 ease following treatment with high-dose radiolabeled antibodies and autologous peripheral-blood stem-cell 345 support. (A) Pretransplantation computed tomography (CT) scan image (day -27) through the upper pelvis 346 demonstrating a mass 8 cm \times 7 cm extending through 12 0.5-cm cuts. (B) CT scan image through the same 347 region demonstrating complete resolution of the mass on day +74 after non-myeloablative transplantation 348 from an HLA-matched unrelated donor. The patient has remained in remission 30 months after trans-349 plantation with no evidence of graft-versus-host disease (GVHD). From Maris et al (2004, Blood 104: 350 3535-3542) with permission.

8 F. Baron and R. Storb

mortality, overall survival and progression-free survival were 18%, 22%, 60%, and 52%, respectively.

352 353

351

354 355 356

NK cell alloreactivity: lessons from HLA-mismatched HCT

357 In the late 1970s a subpopulation of lymphocytes - termed natural killer (NK) cells -358 was described that could spontaneously kill (i.e. without previous immunization) a variety of target cell types, usually tumor cells or allogeneic hematopoietic cell lines.74 359 Those cells were believed to play a role in immunosurveillance against leukemias, ge-360 netic resistance to marrow allografts, and resistance to viral infections.⁷⁴ However, al-361 362 though NK activity was found to be low in patients with leukemias, possibly as a result 363 of the presence of blasts diluting or replacing NK cells, it was observed that NK func-364 tion returned to normal by day 30 after allogeneic HCT, and that NK function did not 365 correlate with subsequent risk of relapse, suggesting that NK cells did not play a significant immunosurveillance role against leukemia after HLA-identical sibling HCT.⁷⁵ 366 367 Moreover, analyzing data from patients with aplastic anemia, there was no correlation 368 between host NK-cell activity before HCT and the risk of graft rejection, suggesting that NK cells did not play a significant role in the graft rejection process after HLA-369 identical sibling HCT.⁷⁵ Subsequent observations in patients with severe combined 370 immunodeficiency lacking T-cell function but having NK-cell function confirmed earlier 371 372 canine studies^{76,77} showing that NK cells were not involved in graft rejection of 373 HLA-identical sibling marrows but played an important role in rejecting unrelated 374 or MHC-haploidentical grafts.⁷⁸

375 The identification of mechanisms regulating NK-cell activity in the mid 1990s renewed interest in NK cells.⁷⁹ The activity of NK cells was regulated by a quantitative 376 377 balance between inhibitory signals mediated by inhibitory killer immunoglobulin-like 378 receptors (KIRs) and CD94/NKG2A, and by activating signals mediated by natural 379 cytotoxicity receptors (NCRs), including recently identified NKG2D or DNAX accessory molecule-1 (DNAM-1, CD226).^{79,80} The mechanisms of NK-cell inhibition 380 381 were also identified. KIRs recognized allotypic determinants shared by different 382 HLA-class I alleles: KIR2/DL2 and KIR2/DL3 recognized HLA-C group I alleles, KIR2/DLI recognized HLA-C group 2, and KIR3/DLI recognized HLA-Bw4 alleles.80 383 Conversely, CD94/NKG2A recognized overall expression of HLA class I molecules 384 on target cells via the expression of HLA-E molecules on their surface.⁸⁰ It was pos-385 386 tulated that most tumor cells that lacked HLA class I molecules were promptly killed 387 by NK cells because of the predominant effect of several activating receptors such as 388 NKG2D or DNAX. It was also shown that the ligands for NK activating receptors were over-expressed on the surface of many tumor cells.⁸¹ 389

These discoveries prompted Velardi et al to study the role of NK cells after HLA-390 391 haploidentical (donor and recipient pairs identical for one HLA haplotype but fully mismatched for the unshared haplotype) HCT.⁸² The authors proposed that all mature 392 393 NK cells expressed at least one inhibitory receptor for self-HLA, and thus that the presence or absence of functioning KIRs could be deduced by HLA-genotype.⁸² 394 395 They then presented a simple algorithm in which comparisons between the donors' 396 and recipients' HLA genotyping allowed prediction of NK alloreactivity (KIR ligand in-397 compatibility model). Applying this model in patients given HLA-haploidentical HCT, 398 they found that donor-versus-recipient NK-cell alloreactivity was associated with re-399 duced risks of graft rejection, lower incidences of acute GVHD, and lower risks of re-400 lapse in patients with acute myeloid leukemia but not in acute lymphoblastic

leukemia.⁸² Several groups of investigators subsequently tested the KIR ligand
 incompatibility model in patients given grafts from HLA-mismatched unrelated
 donors.⁸³⁻⁸⁶ Two studies found lower risks of relapse in patients with KIR ligand
 incompatibility in the graft-versus-host direction,^{83,86} while two others did not find
 such associations.^{84,85}

Given that HLA and KIR genes are on chromosomes 6 and 19, respectively, they are inherited independently.⁸⁷ In addition, phenotyping of peripheral NK cells has demonstrated that the HLA genotype has only a subtle impact on KIR expression 406 407 408 on peripheral NK cells.^{88,89} These observations were the basis for the 'missing 409 KIR ligand model' in which donor-recipient NK-cell alloreactivity was predicted 410 by analysis of donor KIR genotype and recipient HLA genotype.^{90,91} Because HLA 411 412 and KIR segregate separately, the missing KIR ligand model could be applicable to 413 HLA-identical HCT. Suggesting a potential role for NK cells in patients with acute 414 myeloid leukemia given grafts from HLA-identical recipients. Hsu et al found a lower 415 risk of relapse and better disease-free survival among patients who lacked the HLA 416 ligand for one or more donor inhibitory KIR, in comparison to patients who had all of the HLA ligands.⁹² 417

418

419 420 421 AUTOLOGOUS CELLULAR-BASED IMMUNOTHERAPY AND VACCINES

The concept of using autologous adoptive immunotherapy or cancer vaccine has had
 a long history of success in rodent models, but until now these successes have not
 been fully translated in humans. However, the discoveries of potential tumor-associated
 antigens and advances in tumor immunology have opened the way for the development
 of more effective strategies.

428

429

Tumor-associated antigens and transfer of tumor-specific T cells

430

431 The existence of tumor-specific antigens was first demonstrated in the 1950s by 432 studies showing that mice could be immunized against syngeneic tumors induced by 433 chemical carcinogens or oncoviruses.⁴ While the lower incidences of relapse after allogeneic HCT compared with syngeneic HCT³⁰ demonstrated the importance of 434 435 T-cell responses to minor histocompatibility antigens as targets of graft-versus-tumor 436 effects, other types of protein exclusively expressed by tumor cells - such as the im-437 munoglobulin idiotype (lg-ld) in B-cell lymphoma or multiple myeloma, bcr/abl protein 438 in chronic myeloid leukemia (CML), or Epstein–Barr-virus- (EBV-) associated proteins 439 in Hodgkin disease or Burkitt's lymphoma – or protein over-expressed by tumor cells 440 (such as proteinase-3, or WT-1), were thought to also play roles in graft-versus-tumor 441 effects. For example, Molldrem et al observed a strong correlation between T-cell re-442 sponses directed against proteinase 3 and clinical responses of chronic myeloid leuke-443 mia cells to interferon- γ or allogeneic HCT.⁹³

By optimizing culture conditions it became possible to isolate from normal donors or from leukemia patients infrequent T cells which had cytotoxic activity against such tumor-associated antigens both in vitro and in xenotransplantation models.^{20,94} Studies in the early 1990s showed that it was possible to restore T-cell immunity to cytomegalovirus (CMV) after allogeneic HCT by transfer of CMV-specific T cells.⁹⁵ Similar results were obtained with EBV as target.⁹⁶ However, generating sufficient numbers of tumor-specific T cells with a high affinity against patient-specific tumor-associated

10 F. Baron and R. Storb

antigen, and assuring their persistence after injection, have remained challenging.²⁰
 These limitations might be overcome by recent approaches that have used genetic
 modifications of T cells, for example by transfer of genes coding for tumor-specific
 T-cell receptors with or without genes coding for signaling domains of co-stimulatory
 molecules (see excellent reviews by Morris et al and Rossig and Brenner).^{20,97}

Vaccination

457

458

 A recent review of vaccination trials performed in over 400 patients with solid cancer (mainly metastatic melanomas) showed an objective response rate of only 2.6%.⁹⁸
 However, more encouraging results have been observed in patients with non-Hodgkin B-cell lymphoma (NHL) by targeting the tumor-specific Ig-Id, with 20–35% of patients achieving objective responses.^{21,99}

B-cell NHL has been an ideal target for tumor vaccines because malignant B cells 465 express both co-stimulatory molecules and a highly immunogenic target antigen (the 466 Ig-Id).⁹⁸ Early observations in 1982 provided proof of principle that the immune sys-467 tem was able to target Ig-Id and kill Ig-Id-positive (lymphoma) cells, since mAbs di-468 rected against the lg-ld induced tumor regression and even sustained clinical 469 remissions in a subset of patients with NHL.¹⁰⁰ However, in a number of patients tu-470 mors recurred which originated from cells that contained mutations of the unique lg-471 Id antigen that was recognized by the mAbs.⁹⁹ This prompted investigations of specific 472 Ig-Id vaccination in the early 1990s. Researchers at Stanford University pioneered this 473 strategy, and used Ig-Id conjugated to the carrier protein keyhole limpet hemocyanin 474 (KLH), and an adjuvant (Syntax adjuvant formulation). This strategy led to polyclonal-475 antibody and T-cell responses directed against several Ig-Id epitopes and resulted in 476 a decreased risk of tumor escape.⁹⁹ Other investigators added injection of granulo-477 cyte-macrophage-colony-stimulating factor (GM-CSF) in order to promote immune 478 responses.²¹ Results of phase-II studies in patients with follicular NHL who were in 479 complete remission at the beginning of the trial suggested effectiveness of the vaccine 480 in promoting anti Ig-Id immunity and clinical efficacy. This has led to the development 481 of phase-III clinical trials. Similarly, Ig-Id immunization has led to anti-idiotype immunity 482 in patients with multiple myeloma, although apparently this has as yet not translated 483 into improved survival.¹⁰¹ 484

One strategy to increase antigen presentation has consisted of first pulsing maturing dendritic cells in vitro and then administering the cells, followed by Ig-Id protein boosts. This has resulted in objective responses in 20–35% of patients with B-cell NHL who had measurable disease at the time of the vaccination.¹⁰²

Ongoing studies are testing efficacy of vaccines directed against other tumorassociated antigens, such as BCR/ABL protein or proteinase 3.²⁴

Another approach involved injecting autologous or allogeneic tumor cells that were genetically modified to secrete cytokines (such as GM-CSF) locally. This might allow generation of immunity against several tumor-selective antigens (polyvalent vaccination), thereby reducing the risk of antigen escape of tumor cells.²⁴

495 496

497

489

MONOCLONAL ANTIBODIES

The development of murine and rat hybridoma technologies in the 1970s has allowed the production of mAbs of predefined specificity.¹⁰³ Despite the relative success with anti- mAbs directed against Ig-Id (see above)¹⁰⁰, most rodent mAbs directed against

Immunotherapy of hematologic malignancies II

human myeloid, B-cell or T-cell antigens have failed to produce significant responses in
 vivo.¹⁰⁴ These studies also revealed the deleterious effects of human anti-mouse anti bodies (HAMA).¹⁰⁴ In 1994, it was shown that adding the human IgG1 Fc region to
 murine mAb allowed more efficient complement-dependent cytotoxicity (CDC) and
 increased antibody-dependent cellular cytotoxicity (ADCC) in comparison with the
 murine Fc region.¹⁰⁵ The use of human chimeric mAb has decreased host anti-mAb
 responses, and increased the mAbs' serum half-lives.¹⁰⁵

Another important consideration for the efficacy of mAbs has been the characteristics of the target antigens. Ideal antigens should be expressed at high density on the tumor cells (>10000 binding sites per cell) and be weakly expressed by normal cells.¹⁰⁴

Two different groups of humanized mAbs have been developed. The first group of mAbs has targeted antigens (such as CD20, CD45 or CD52) that were slowly or minimally internalized after binding and relied on extracellular mechanisms of cytotoxicity such as CDC or ADCC, or on being conjugated with β -emitting radionuclides. Examples of humanized antibodies directed against such targets currently in clinical use include rituximab (anti-CD20)²¹ and alemtuzumab (anti-CD52).²² An example of a radiolabeled mAb is a ¹³¹I-anti-CD45 antibody used before allogeneic HCT.²⁵

The second group of mAbs was directed at target antigens that are internalized after binding, such as CD33. Internalization has been required for those mAbs that were developed for delivering toxins or chemotherapeutic drugs into the cytoplasm of tumor cells. An example of a humanized mAb in clinical use is gemtuzumab ozogamicin, a mAb that targets CD33 and is conjugated with calicheamicin, a highly potent antitumor antibiotic that cleaves double-stranded DNA at specific sequences.²³

SUMMARY

525

526

537 538 539

540 541

542

543

544

545

546

547

548

549

550

527 During the past 50 years, the use of the immune system to destroy hematological 528 malignancies has moved from a hypothesis to an effective therapy for thousands of 529 patients. Efficacy of immunotherapy has been demonstrated in patients with 530 hematological malignancies undergoing allogeneic HCT following non-myeloablative 531 conditioning. Independent from advances in allogeneic HCT, MAbs targeting CD20, 532 CD52, CD45 or CD33 have been developed and become important therapeutic tools 533 for B-cell NHL, chronic lymphocytic leukemia, and acute myeloid leukemia. Finally, re-534 cent progress in tumor immunology might lead to successful tumor vaccines and to 535 the development of highly cytotoxic autologous tumor-specific T cells. 536

Practice points

• allogeneic immunocompetent cells transplanted with the graft mediate therapeutic anti-tumor effects after allogeneic HCT (graft-versus-tumor effect)

- efficacy of graft-versus-tumor effect has been demonstrated in patients with hematological malignancies undergoing allogeneic HCT following non-myeloablative conditioning
- monoclonal antibodies targeting CD20, CD52, CD45 or CD33 have been developed and become important therapeutic tools for the treatment of B-cell non-Hodgkin lymphoma, chronic lymphocytic leukemia, and acute myeloid leukemia

12 F. Baron and R. Storb

Research agenda

- combination of HCT following non-myeloablative conditioning with monoclonal antibodies in order to increase their anti-tumor efficacy
- further description of mechanisms by which NK cells might eradicate hematological malignancies
- genetic modification of tumor-specific cytotoxic T cells in order to increase their efficacy

ACKNOWLEDGEMENTS

This work was supported by grants CA78902, CA18029, CA15704, DK42716, and HL36444 of the National Institutes of Health, Bethesda, MD, USA. Frédéric Baron is research assistant of the National Fund for Scientific Research (FNRS) Belgium and supported in part by postdoctoral grants from the Fulbright Commission.

REFERENCES

- Ehrlich P. Ueber den jetzigen stand der Karzinomforschung. Nederlands Tijdschrift voor Geneeskunde 1909; 5: 273-290.
- 2. Schwartz RS. Another look at immunologic surveillance (Review). The New England Journal of Medicine 1975; **293**(4): 181–184.
- 3. Burnet M. The Clonal Selection Theory of Acquired Immunity. London: Cambridge University Press, 1959.
- 4. Burnet FM. The concept of immunological surveillance (Review). Progress in Experimental Turnor Research 1970; 13: 1-27.
- 5. Thomas L. On immunosurveillance in human cancer. Yale Journal of Biology & Medicine 1982; 55(3-4): 329-333.
- 6. Wilson DB. Immunological surveillance. Science 1970; 169(949): 1006-1011.
- Stutman O. Chemical carcinogenesis in nude mice: comparison between nude mice from homozygous matings and heterozygous matings and effect of age and carcinogen dose. *Journal of the National Cancer Institute* 1979; 62(2): 353–358.
- Dunn GP, Bruce AT, Ikeda H et al. Cancer immunoediting: from immunosurveillance to tumor escape (Review). Nature Immunology 2002; 3(11): 991–998.
- Dunn GP, Old LJ & Schreiber RD. The immunobiology of cancer immunosurveillance and immunoediting (Review). *Immunity* 2004; 21(2): 137–148.
- Kaplan DH, Shankaran V, Dighe AS et al. Demonstration of an interferon gamma-dependent tumor surveillance system in immunocompetent mice. Proceedings of the National Academy of Sciences of the United States of America 1998; 95(13): 7556–7561.
- Smyth MJ, Thia KY, Street SE et al. Perforin-mediated cytotoxicity is critical for surveillance of spontaneous lymphoma. The Journal of Experimental Medicine 2000; 192(5): 755–760.
 - Shankaran V, Ikeda H, Bruce AT et al. IFNgamma and lymphocytes prevent primary tumour development and shape tumour immunogenicity. *Nature* 2001; 410(6832): 1107–1111.
- 595 ment and snape tumour immunogenicity. Nature 2001; 410(6832): 1107–1111.
 596 13. Birkeland SA, Storm HH, Lamm LU et al. Cancer risk after renal transplantation in the Nordic countries, 1964–1986. International Journal of Cancer 1995; 60(2): 183–189.
 - Engels EA & Goedert JJ. Human immunodeficiency virus/acquired immunodeficiency syndrome and cancer: past, present, and future. *Journal of the National Cancer Institute* 2005; 97(6): 407–409.

YBEHA442_proof ■ 5 July 2006 ■ 12/17

599
 15. Thomas ED, Lochte Jr. HL, Lu WC et al. Intravenous infusion of bone marrow in patients receiving
 radiation and chemotherapy. The New England Journal of Medicine 1957; 257: 491-496.

551

552 553

571

572 573

574

575

576

577

578

579

580

581

582

583

584

585

586

587

588

589

590

591

592

593

594

Immunotherapy of hematologic malignancies 13

- I6. Little M-T & Storb R. History of haematopoietic stem-cell transplantation. Nature Reviews Cancer 2002;
 2: 231–238.
- 60317. Mathe G, Amiel JL, Schwarzenberg L et al. Adoptive immunotherapy of acute leukemia: experimental
and clinical results. Cancer Research 1965; 25(9): 1525-1531.
- 18. Weiden PL, Flournoy N, Thomas ED et al. Antileukemic effect of graft-versus-host disease in human recipients of allogeneic-marrow grafts. *The New England Journal of Medicine* 1979; 300: 1068–1073.
- Weiden PL, Sullivan KM, Flournoy N et al. Antileukemic effect of chronic graft-versus-host disease. Contribution to improved survival after allogeneic marrow transplantation. *The New England Journal* of Medicine 1981; **304:** 1529–1533.
- 609
 609 20. Morris E, Hart D, Gao L et al. Generation of tumor-specific T-cell therapies. Blood Reviews 2006; 20: 61-69.
- 61121. Maloney DG. Immunotherapy for non-Hodgkin's lymphoma: monoclonal antibodies and vaccines612(Review). Journal of Clinical Oncology 2005; 23(26): 6421-6428.
- 61322. Keating MJ, Flinn I, Jain V et al. Therapeutic role of alemtuzumab (Campath-1H) in patients who have614failed fludarabine: results of a large international study. Blood 2002; 99(10): 3554-3561.
- 23. Sievers EL, Larson RA, Stadmauer EA et al. Efficacy and safety of gemtuzumab ozogamicin in patients with CD33-positive acute myeloid leukemia in first relapse. *Journal of Clinical Oncology* 2001; 19(13): 3244-3254.
- 617
 618
 24. Caligiuri MA, Velardi A, Scheinberg DA et al. Immunotherapeutic approaches for hematologic malignancies (Review). *Hematology* 2004: 337–353.
- 619
 25. Pagel JM, Matthews DC, Appelbaum FR et al. The use of radioimmunoconjugates in stem cell transplan 620
 tation (Mini-review). Bone Marrow Transplantation 2002; 29: 807–816.
- 621 26. Pagel JM, Appelbaum FR, Gooley T et al. ¹³¹I-anti-CD45 antibody plus busulfan and cyclophosphamide
 622 before allogeneic hematopoietic cell transplantation for treatment of acute myeloid leukemia in first
 623 remission. *Blood* 2006; **107:** 2184–2191.
- Khouri IF, Lee MS, Saliba RM et al. Nonablative allogeneic stem cell transplantation for chronic lymphocytic leukemia: impact of rituximab on immunomodulation and survival. *Experimental Hematology* 2004;
 32(1): 28–35.
- 28. Barnes DWH & Loutit JF. Treatment of murine leukaemia with x-rays and homologous bone marrow: II.
 British Journal of Haematology 1957; 3: 241–252.
- 628
 629
 29. Bortin MM, Rimm AA, Rose WC et al. Graft-versus-leukemia. V. Absence of antileukemic effect using allogeneic H-2-identical immunocompetent cells. *Transplantation* 1974; 18: 280–283.
- 630 30. Horowitz MM, Gale RP, Sondel PM et al. Graft-versus-leukemia reactions after bone marrow transplan 631 tation. Blood 1990; 75: 555-562.
- 632 31. Martin PJ, Hansen JA, Buckner CD et al. Effects of in vitro depletion of T cells in HLA-identical allo 633 geneic marrow grafts. Blood 1985; 66: 664–672.
- Maraninchi D, Gluckman E, Blaise D et al. Impact of T-cell depletion on outcome of allogeneic bonemarrow transplantation for standard-risk leukaemias. *Lancet* 1987; 2: 175–178.
- 33. Sullivan KM, Storb R, Buckner CD et al. Graft-versus-host disease as adoptive immunotherapy in patients with advanced hematologic neoplasms. *The New England Journal of Medicine* 1989; **320**: 828–834.
- automa with advanced neurologic neoplastic the rest English Johnson of Productic Prost, of the optimistic Pr
- 640 35. Kolb HJ, Mittermüller J, Clemm Ch et al. Donor leukocyte transfusions for treatment of recurrent
 641 chronic myelogenous leukemia in marrow transplant patients. *Blood* 1990; 76: 2462–2465.
- 642 36. Kolb HJ, Schattenberg A, Goldman JM et al. Graft-versus-leukemia effect of donor lymphocyte trans 643 fusions in marrow grafted patients. European Group for Blood and Marrow Transplantation Working
 644 Party Chronic Leukemia. *Blood* 1995; 86(5): 2041–2050.
- 37. Collins Jr. RH, Shpilberg O, Drobyski WR et al. Donor leukocyte infusions in 140 patients with relapsed malignancy after allogeneic bone marrow transplantation. *Journal of Clinical Oncology* 1997; 15(2): 433–444.
- 38. Lokhorst HM, Schattenberg A, Cornelissen JJ et al. Donor lymphocyte infusions for relapsed multiple myeloma after allogeneic stem-cell transplantation: predictive factors for response and long-term outcome. Journal of Clinical Oncology 2000; 18(16): 3031–3037.
- 649
 39. Peggs KS, Mackinnon S & Linch DC. The role of allogeneic transplantation in non-Hodgkin's lymphoma.
 650 British Journal of Haematology 2005; 128(2): 153–168.

14 F. Baron and R. Storb

651

652

653

654

655

662

663

664

665

666

667

668

669

670

671

672

673

674

675

676

677

678

679

680

681

682

683

684

685

686

691

692

693

- 40. Kolb HJ, Schmidt C, Barrett AJ et al. Graft-versus-leukemia reactions in allogeneic chimeras. *Blood* 2004; **103**(3): 767–776.
- Storb R. Allogeneic hematopoietic stem cell transplantation yesterday, today, and tomorrow. Experimental Hematology 2003; 31: 1–10.
 - Baron F & Storb R. Allogeneic hematopoietic cell transplantation as treatment for hematological malignancies: a review. Springer Seminars in Immunopathology 2004; 26: 71-94.
- 43. Baron F & Storb R. Allogeneic hematopoietic cell transplantation following nonmyeloablative conditioning as treatment for hematologic malignancies and inherited blood disorders (Review). *Molecular Therapy* 2006; 13(1): 26–41.
- Giralt S, Estey E, Albitar M et al. Engraftment of allogeneic hematopoietic progenitor cells with purine analog-containing chemotherapy: harnessing graft-versus-leukemia without myeloablative therapy. Blood
 1997; 89(12): 4531–4536.
 - 45. Slavin S, Nagler A, Naparstek E et al. Nonmyeloablative stem cell transplantation and cell therapy as an alternative to conventional bone marrow transplantation with lethal cytoreduction for the treatment of malignant and nonmalignant hematologic diseases. *Blood* 1998; 91(3): 756–763.
 - McSweeney PA, Niederwieser D, Shizuru JA et al. Hematopoietic cell transplantation in older patients with hematologic malignancies: replacing high-dose cytotoxic therapy with graft-versus-tumor effects. *Blood* 2001; **97**(11): 3390–3400.
 - Childs R, Chernoff A, Contentin N et al. Regression of metastatic renal-cell carcinoma after nonmyeloablative allogeneic peripheral-blood stem-cell transplantation. *The New England Journal of Medicine* 2000; **343**(11): 750–758.
 - Morris E, Thomson K, Craddock C et al. Outcomes after alemtuzumab-containing reduced-intensity allogeneic transplantation regimen for relapsed and refractory non-Hodgkin lymphoma. *Blood* 2004; 104(13): 3865–3871.
 - Mohty M, de Lavallade H, Ladaique P et al. The role of reduced intensity conditioning allogeneic stem cell transplantation in patients with acute myeloid leukemia: a donor vs no donor comparison. *Leukemia* 2005; 19(6): 916–920.
 - Baron F, Maris MB, Sandmaier BM et al. Graft-versus-tumor effects after allogeneic hematopoietic cell transplantation with nonmyeloablative conditioning. *Journal of Clinical Oncology* 2005; 23(9): 1993–2003.
 - Storb R, Yu C, Wagner JL et al. Stable mixed hematopoietic chimerism in DLA-identical littermate dogs given sublethal total body irradiation before and pharmacological immunosuppression after marrow transplantation. *Blood* 1997; 89(8): 3048–3054.
 - 52. Niederwieser D, Maris M, Shizuru JA et al. Low-dose total body irradiation (TBI) and fludarabine followed by hematopoietic cell transplantation (HCT) from HLA-matched or mismatched unrelated donors and postgrafting immunosuppression with cyclosporine and mycophenolate mofetil (MMF) can induce durable complete chimerism and sustained remissions in patients with hematological diseases. Blood 2003; 101(4): 1620–1629.
 - Maris MB, Niederwieser D, Sandmaier BM et al. HLA-matched unrelated donor hematopoietic cell transplantation after nonmyeloablative conditioning for patients with hematologic malignancies. *Blood* 2003; **102**(6): 2021–2030.
- 54. Junghanss C, Marr KA, Carter RA et al. Incidence and outcome of bacterial and fungal infections
 following nonmyeloablative compared with myeloablative allogeneic hematopoietic stem cell
 transplantation: a matched control study. Biology of Blood and Marrow Transplantation 2002; 8:
 512–520.
 - Weissinger F, Sandmaier BM, Maloney DG et al. Decreased transfusion requirements for patients receiving nonmyeloablative compared with conventional peripheral blood stem cell transplants from HLA-identical siblings. *Blood* 2001; **98**(13): 3584–3588.
 - Hogan WJ, Maris M, Storer B et al. Hepatic injury after nonmyeloablative conditioning followed by allogeneic hematopoietic cell transplantation: a study of 193 patients. Blood 2004; 103(1): 78–84.
- allogeneic hematopoletic cell transplantation: a study of 173 patients. *biolo* 2004; 105(1): 76–64.
 57. Fukuda T, Hackman RC, Guthrie KA et al. Risks and outcomes of idiopathic pneumonia syndrome after nonmyeloablative and conventional conditioning regimens for allogeneic hematopoietic stem cell transplantation. *Blood* 2003; 102(8): 2777–2785.
- 58. Sorror ML, Maris MB, Storer B et al. Comparing morbidity and mortality of HLA-matched unrelated donor hematopoietic cell transplantation after nonmyeloablative and myeloablative conditioning: influence of pretransplant comorbidities. *Blood* 2004; 104(4): 961–968.

Immunotherapy of hematologic malignancies 15

- 59. Diaconescu R, Flowers CR, Storer B et al. Morbidity and mortality with nonmyeloablative compared to
 myeloablative conditioning before hematopoietic cell transplantation from HLA matched related
 donors. *Blood* 2004; 104(5): 1550–1558.
- Parikh CR, Schrier RW, Storer B et al. Comparison of ARF after myeloablative and nonmyeloablative hematopoietic cell transplantation. *American Journal of Kidney Diseases* 2005; 45(3): 502–509.
- 61. Chien JW, Maris MB, Sandmaier BM et al. Comparison of lung function after myeloablative and 2 Gy of total body irradiation-based regimens for hematopoietic stem cell transplantation. *Biology of Blood and Marrow Transplantation* 2005; 11: 288–296.
- Baron F, Baker JE, Storb R et al. Kinetics of engraftment in patients with hematologic malignancies given allogeneic hematopoietic cell transplantation after nonmyeloablative conditioning. *Blood* 2004; 104(8): 2254-2262.
- 63. Baron F, Maris MB, Storer BE et al. High doses of transplanted CD34⁺ cells are associated with rapid
 T-cell engraftment and lessened risk of graft rejection, but not more graft-versus-host disease after
 nonmyeloablative conditioning and unrelated hematopoietic cell transplantation. *Leukemia* 2005; 19:
 822–828.
- 64. Sandmaier BM, Maris M, Maloney DG et al. Low-dose total body irradiation (TBI) conditioning for hematopoietic cell transplants (HCT) from HLA-matched related (MRD) and unrelated (URD) donors for patients with hematologic malignancies: a five-year experience [Abstract]. *Blood* 2003; 102 (Part I): (11)78a-9a, #264.
- 65. Mielcarek M, Martin PJ, Leisenring W et al. Graft-versus-host disease after nonmyeloablative versus conventional hematopoietic stem cell transplantation. *Blood* 2003; **102**(2): 756–762.
- 66. Feinstein LC, Sandmaier BM, Hegenbart U et al. Non-myeloablative allografting from human leucocyte
 antigen-identical sibling donors for treatment of acute myeloid leukaemia in first complete remission.
 British Journal of Haematology 2003; 120(2): 281–288.
- 67. Maloney DG, Molina AJ, Sahebi F et al. Allografting with nonmyeloablative conditioning following
 cytoreductive autografts for the treatment of patients with multiple myeloma. *Blood* 2003; 102(9):
 3447-3454.
- 68. Maris MB, Sandmaier BM, Storer BE et al. Allogeneic hematopoietic cell transplantation after fludarabine and 2 Gy total body irradiation for relapsed and refractory mantle cell lymphoma. *Blood* 2004;
 104(12): 3535-3542.
- for the product of the
- 731 70. Kerbauy FR, Storb R, Hegenbart U et al. Hematopoietic cell transplantation from HLA-identical sibling
 732 donors after low-dose radiation-based conditioning for treatment of CML. *Leukemia* 2005; 19:
 733 990–997.
- 734
 71. Baron F, Maris MB, Storer BE et al. HLA-matched unrelated donor hematopoietic cell transplantation after nonmyeloablative conditioning for patients with chronic myeloid leukemia. *Biology of Blood and Marrow Transplantation* 2005; 11: 272–279.
- 737
 72. Scott BL, Sandmaier BM, Storer B et al. Myeloablative vs nonmyeloablative allogeneic transplantation for patients with myelodysplastic syndrome or acute myelogenous leukemia with multilineage dysplasia: a retrospective analysis. *Leukemia* 2006; 20: 128–135.
- 739
 73. Hegenbart U, Niederwieser D, Sandmaier BM et al. Treatment for acute myelogenous leukemia (AML)
 740 by low dose total body irradiation (TBI) based conditioning and hematopoietic cell transplantation
 741 (HCT) from related and unrelated donors. *Journal of Clinical Oncology* 2006; 24: 444-453.
- 742 74. Herberman RB, Djeu J, Kay HD et al. Natural killer cells: characteristics and regulation of activity.
 74. Immunological Reviews 1979; 44: 43–70.
- 744
 75. Livnat S, Seigneuret M, Storb R et al. Analysis of cytotoxic effector cell function in patients with leukemia or aplastic anemia before and after marrow transplantation. *Journal of Immunology* 1980; 124: 481–490.
- 746
 76. Raff RF, Loughran Jr. TP, Deeg HJ et al. Role of radiation-resistant large granular lymphocytes in the rejection of unrelated DLA-nonidentical marrow grafts in dogs. *Transplantation Proceedings* 1987; 19: 2718–2720.
- 748
 77. Raff RF, Sandmaier BM, Graham T et al. 'Resistance' to DLA-nonidentical canine unrelated marrow grafts is unrestricted by the major histocompatibility complex. *Experimental Hematology* 1994; 22: 893–897.

16 F. Baron and R. Storb

751

752

753

754

755

756

757

758

759

760

761

762

763

764

765

766

767

768

769

770

771

772

773

774

775

776

777

778

779

780

781

782

783

784

785

786

787

788

789

790

791

- Fischer A, Le Deist F, Hacein-Bey-Abina S et al. Severe combined immunodeficiency. A model disease for molecular immunology and therapy (Review). *Immunological Reviews* 2005; 203: 98–109.
- 79. Moretta A, Bottino C, Vitale M et al. Receptors for HLA class-I molecules in human natural killer cells (Review). Annual Review of Immunology 1996; 14: 619–648.
 - Moretta L, Bottino C, Pende D et al. Different checkpoints in human NK-cell activation (Review). Trends in Immunology 2004; 25(12): 670–676.
- Groh V, Wu J, Yee C et al. Tumour-derived soluble MIC ligands impair expression of NKG2D and T-cell activation. Nature 2002; 419(6908): 734-738.
 - Ruggeri L, Capanni M, Urbani E et al. Effectiveness of donor natural killer cell alloreactivity in mismatched hematopoietic transplants. Science 2002; 295(5562): 2097-2100.
- Giebel S, Locatelli F, Lamparelli T et al. Survival advantage with KIR ligand incompatibility in hematopoietic stem cell transplantation from unrelated donors. *Blood* 2003; **102**(3): 814–819.
- Davies SM, Ruggieri L, DeFor T et al. Evaluation of KIR ligand incompatibility in mismatched unrelated donor hematopoietic transplants. Killer immunoglobulin-like receptor. *Blood* 2002; 100(10): 3825–3827.
- 85. Bornhauser M, Schwerdtfeger R, Martin H et al. Role of KIR ligand incompatibility in hematopoietic stem cell transplantation using unrelated donors. *Blood* 2004; **103**(7): 2860–2861.
 - Beelen DW, Ottinger HD, Ferencik S et al. Genotypic inhibitory killer immunoglobulin-like receptor ligand incompatibility enhances the long-term antileukemic effect of unmodified allogeneic hematopoietic stem cell transplantation in patients with myeloid leukemias. *Blood* 2005; 105(6): 2594–2600.
 - 87. Parham P & McQueen KL. Alloreactive killer cells: hindrance and help for haematopoietic transplants (Review). Nature Reviews Immunology 2003; 3(2): 108–122.
 - Frohn C, Schlenke P & Kirchner H. The repertoire of HLA-Cw-specific NK cell receptors CD158 a/b (EB6 and GL183) in individuals with different HLA phenotypes. *Immunology* 1997; 92(4): 567–570.
- Shilling HG, Young N, Guethlein LA et al. Genetic control of human NK cell repertoire. Journal of Immunology 2002; 169(1): 239-247.
- Leung W, Iyengar R, Turner V et al. Determinants of antileukemia effects of allogeneic NK cells. Journal of Immunology 2004; 172(1): 644–650.
- 91. Bishara A, De Santis D, Witt CC et al. The beneficial role of inhibitory KIR genes of HLA class I NK epitopes in haploidentically mismatched stem cell allografts may be masked by residual donor-alloreactive T cells causing GVHD. *Tissue Antigens* 2004; 63(3): 204–211.
- Hsu KC, Keever-Taylor CA, Wilton A et al. Improved outcome in HLA-identical sibling hematopoietic stem cell transplantation for acute myelogenous leukemia (AML) predicted by KIR and HLA genotypes. *Blood* 2005; 105(12): 4878–4884.
- Molldrem JJ, Lee PP, Wang C et al. Evidence that specific T lymphocytes may participate in the elimination of chronic myelogenous leukemia. *Nature Medicine* 2000; 6(9): 1018–1023.
- 94. Bleakley M & Riddell SR. Molecules and mechanisms of the graft-versus-leukaemia effect. *Nature Reviews Cancer* 2004; **4**(5): 371–380.
- 95. Walter EA, Greenberg PD, Gilbert MJ et al. Reconstitution of cellular immunity against cytomegalovirus in recipients of allogeneic bone marrow by transfer of T-cell clones from the donor. *The New England Journal of Medicine* 1995; 333: 1038–1044.
- Heslop HE, Smith CA, Ng C et al. Efficacy of adoptively transferred virus specific cytotoxic T lymphocytes for prophylaxis and treatment of EBV lymphoma [Abstract]. Blood 1996; 88(supplement 1): 681a, #2713.
- 97. Rossig C & Brenner MK. Genetic modification of T lymphocytes for adoptive immunotherapy (Review). *Molecular Therapy* 2004; 10(1): 5–18.
- 79298. Rosenberg SA, Yang JC & Restifo NP. Cancer immunotherapy: moving beyond current vaccines. Nature793Medicine 2004; 10(9): 909-915.
 - 99. Hsu FJ, Caspar CB, Czerwinski D et al. Tumor-specific idiotype vaccines in the treatment of patients with B-cell lymphoma—long-term results of a clinical trial. *Blood* 1997; **89**(9): 3129–3135.
- with 5-cell tympholina-long-term results of a clinical trial. *blood* 1797; **67**(7): 5129-3155.
 100. Miller RA, Maloney DG, Warnke R et al. Treatment of B-cell lymphoma with monoclonal anti-idiotype antibody. *The New England Journal of Medicine* 1982; **306**(9): 517-522.
 101. Control M. Martin C. Barto I. Schuldter C. Schuldter
- 101. Coscia M, Mariani S, Battaglio S et al. Long-term follow-up of idiotype vaccination in human myeloma as a maintenance therapy after high-dose chemotherapy. *Leukemia* 2004; 18(1): 139–145.
- Timmerman JM, Czerwinski DK, Davis TA et al. Idiotype-pulsed dendritic cell vaccination for B-cell lymphoma: clinical and immune responses in 35 patients. *Blood* 2002; **99**(5): 1517-1526.
 - YBEHA442_proof 5 July 2006 16/17

Immunotherapy of hematologic malignancies 17

- 801 I03. Köhler G & Milstein C. Continuous cultures of fused cells secreting antibody of predefined specificity.
 802 Nature 1975; 256(5517): 495–497.
- 803 IO4. Linenberger ML, Maloney DG & Bernstein ID. Antibody-directed therapies for hematologic malignancies (Review). Trends in Molecular Medicine 2002; 8(2): 69-76.
- Reff ME, Carner K, Chambers KS et al. Depletion of B cells in vivo by a chimeric mouse human monoclonal antibody to CD20. Blood 1994; 83(2): 435-445.
- 807 106. Georges GE, Maris MB, Sandmaier BM et al. Nonmyeloablative unrelated donor hematopoietic cell
 808 transplantation (HCT) for patients (pts) with poor risk, relapsed or refractory multiple myeloma
 809 [Abstract]. Blood 2004; 104 (Part 1):(11)754a, #2756.
- 810 107. Burroughs LM, Maris MB, Sandmaier BM et al. HLA-matched related (MRD) or unrelated donor (URD)
- 811 non-myeloablative conditioning and hematopoietic cell transplant (HCT) for patients with advanced
 812 Hodgkin disease (HD) [Abstract]. Biology of Blood and Marrow Transplantation 2004; 10(supplement 1):
- 813 **(2)73–4**, **#197**.